Specifications for Approval

Customer Part No.:

Inhere Pa	Inhere Part No.: S3014CPWD-028					
Part Nam	Part Name: 3014 白光 LED					
Spec Issu	e Date: 2019-11-19					
Revision	No.: A					
	stics Curve Internal Circuit Di	O Dimension agram				
Prepared by: Lily	Checked by: Wuguangei	Approved by: Tom				
Date: 2019-11-19	Date: 2019-11-19	Date: 2019-11-19				
Customer Opinion Approve and no object Reject with the follow						



东莞市银河光电有限公司 DongGuan Inhere Opto CO.,LTD. 地址:东莞市莞城科技园 D 幢 ADD:Guancheng Science & Technology Park, DongGuan TEL: 0769-23320868 FAX: 0769-23320878 E-mail: bill@inhereopto.com Http://www.inhereopto.com

Features

3.0mm x 1.4mm SMD LED, 0.75mm thickness

Low power consumption

Wide view angle

Package: 4000pcs/reel

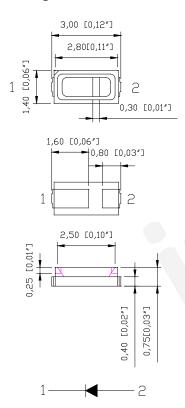
RoHS Compliant

Applications

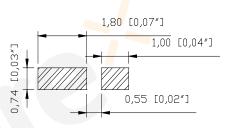
Ideal for back light and indicator

Various colors and lens types available

Package outlines



Recommend Pad Layout





Part No.	Emitted color	Dice	Lens color	
S3014CPWD-028	White	InGaN/GaN	Water transparent	

Notes:

All dimensions are in millimeters (inches);

Tolerances are ± 0.1 mm (0.004inch) unless otherwise noted.

Part No.: \$3014CPWD-028 Prepared by: Lily Rev.: A Checked by: Wuguangfei

Absolute Maximum Ratings (Ta=25℃)

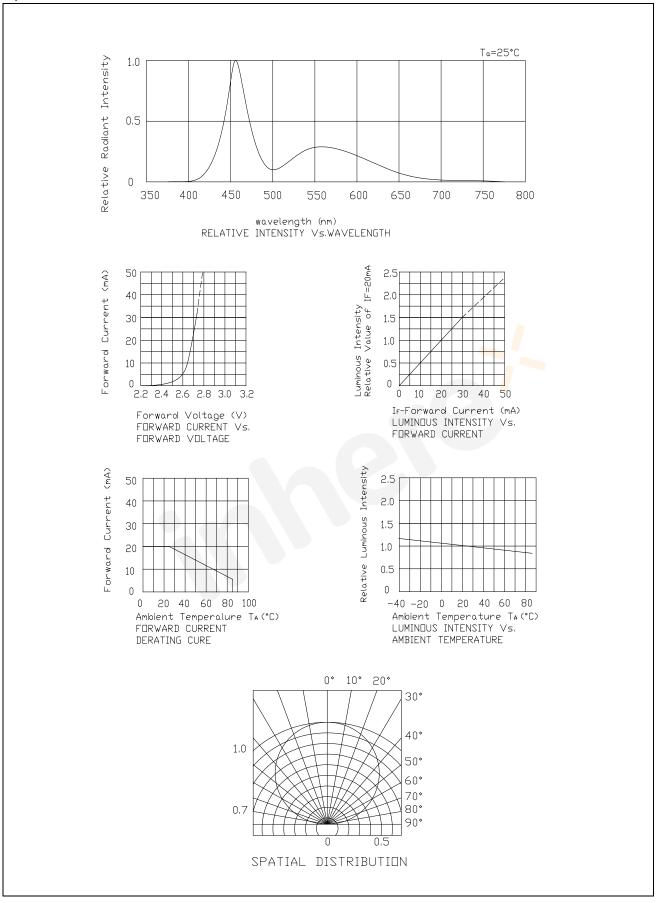
Parameter	Symbol	Value	Unit
Forward current	If	30	mA
Reverse voltage	Vr	5	V
Power dissipation	Pd	96	mW
Operating temperature	Тор	-40 ~+85	°C
Storage temperature	Tstg	-40 ~+85	°C
Peak pulsing current (1/10 duty f=1kHz)	Ifp	125	mA

Electro-Optical Characteristics (Ta=25°C)

Parameter	Test Condition	Symbol	Value			Unit
raiametei			Min	Тур	Max	oc
CIE Coordinates	If=20mA	х	0.2185		0.2612	
	11-20111A	Υ	0.1761		0.2383	
Forward voltage	If=20mA	Vf	2.6		3.2	V
Luminous intensity	If=20mA	lv	1500	1850		mcd
Viewing angle at 50% lv	If=20mA	2 θ 1/2		120		Deg
Reverse current	Vr=5V	lr			10	μΑ

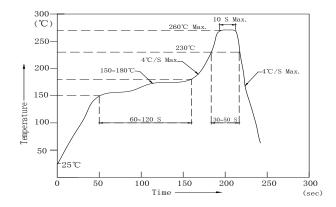
Part No.: S3014CPWD-028 Prepared by: Lily Rev.: A Checked by: Wuguangfei

Optical characteristic curves



Reflow Profile

■ Reflow Temp/Time



Notes:

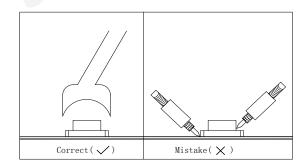
- 1. We recommend the reflow temperature 245 $^{\circ}$ C (±5 $^{\circ}$ C).The maximum soldering temperature should be limited to 260 $^{\circ}$ C.
- 2. Don't cause stress to the epoxy resin while it is exposed to high temperature.
- 3. Number of reflow process shall be 2 times or less.

■Soldering iron

Basic spec is \leq 5sec when 320°C (±20°C). If temperature is higher, time should be shorter (+10°C \rightarrow -1sec). Power dissipation of iron should be smaller than 20W, and temperatures should be controllable. Surface temperature of the device should be under 350°C.

■Rework

- 1. Customer must finish rework within 5 sec under 340°C.
- 2. The head of iron cannot touch copper foil
- 3. Twin-head type is preferred.



■ Avoid rubbing or scraping the resin by any object, during high temperature, for example reflow solder etc.

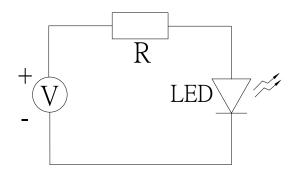
Part No.: S3014CPWD-028

Prepared by: Lily

Rev.: A Checked by: Wuguangfei

Test circuit and handling precautions

■ Test circuit



- Handling precautions
- 1. Over-current-proof

Customer must apply resistors for protection; otherwise slight voltage shift will cause big current change (Burn out will happen).

- 2. Storage
- 2.1 It is recommended to store the products in the following conditions:

Humidity: 60% R.H. Max.

Temperature: 5°C~30°C

- 2.2 Shelf life in sealed bag: 12 month at $<5^{\circ}$ C \sim 30 $^{\circ}$ C and <30% R.H. after the package is opened, the products should be used within 24hrs or they should be keeping to stored at \leq 20 R.H. with zip-lock sealed.
- 3. Baking

It is recommended to baking before soldering. The Conditions is: $60\pm5\,^{\circ}\mathrm{C}/24\mathrm{hrs}$

Rev.: A Checked by: Wuguangfei

6/11

Test Items and Results of Reliability

Test Item	Test Conditions	Standard Test Method	Note	Number of Test
Reflow Soldering	Ta=260±5 ℃ ,Time=10±2S	JB/T 10845-2008	3times	0/22
Salt Atmosphere	Ta=35±3℃,PH=6.5~7.2	GB/T 2423.17-2008	24hrs	0/22
Temperature Cycling	-40±5°C 30±1min ↑→(25°C/5±1min)↓ 100±5°C 30±1min	GB/T 2423.22-2012	100cycles	0/22
Thermal Shock	Ta=- 40 ± 5 $^{\circ}$ C \sim 100 ±5 $^{\circ}$ C, 15 \pm 1min dwell	GB/1 2423.22-2012		0/22
High Humidity High Temp. Cycling	Ta=30 \pm 5 $^{\circ}$ C \sim 65 \pm 5 $^{\circ}$ C, 90 \pm 5%RH,24hrs/1cycle	I GB/1 2423.4-2008		0/22
High Humidity High Temp. Storage Life	Ta=85±5℃,ψ(%)=85±5%RH	GB/T 2423.3-2006	1000hrs	0/22
High Temperature Storage Life	Ta=100±5℃,non-operating	GB/T 2423.2-2008	1000hrs	0/22
Low Temperature Storage Life	Ta=-40±5℃,non-operating	GB/T 2423.1-2008	1000hrs	0/22
Life Test	Ta=26±5℃,@20mA, ψ(%)=25%RH∼55%RH		1000hrs	0/22
High Humidity High Temp. Operating Life	Ta=85±5˚C ,@20mA, ψ(%)=85%RH	GB/T 2423.3-2006	500hrs	0/22
Low Temperature Operating Life	Ta=-20±5℃,@20mA	GB/T 2423.1-2008	1000hrs	0/22

Part No.: S3014CPWD-028 Prepared by: Lily

Rev.: A Checked by: Wuguangfei

Forward Voltage Rank Combination (IF=20mA)

Rank	Min.	Max.	Unit
18	2.6	2.8	
22	2.8	3.0	V
24	3.0	3.2	

Luminous Intensity Rank Combination (IF=20mA)

Rank	Min.	Max.	Unit
BIN1	1500	2000	
BIN2	2500	2500	mcd
BIN3	2500		

Chromaticity coordinates Ranks combination (IF=20mA)

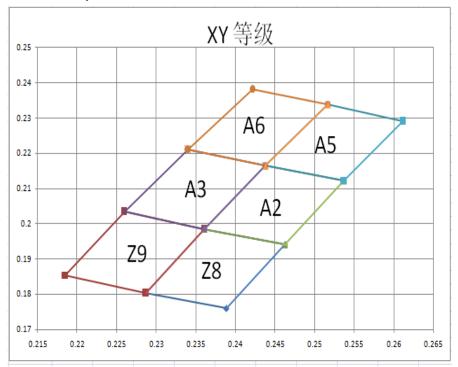
Rank	Chromaticity coordinates				
70	Х	0.2389	0.2287	0.2361	0.2463
Z8	Υ	0.1761	0.1805	0.1985	0.1941
70	Х	0.2287	0.2185	0.2260	0.2361
Z9	Υ	0.1805	0.1854	0.2036	0.1985
A.2	Х	0.2463	0.2361	0.2438	0.2537
A2	Υ	0.1941	0.1985	0.2165	0.2123
A3	Х	0.2361	0.2260	0.2340	0.2438
A3	Υ	0.1985	0.2036	0.2212	0.2165
A5	Х	0.2537	0.2438	0.2517	0.2612
A5	Υ	0.2123	0.2165	0.2338	0.2292
A6	Х	0.2438	0.2340	0.2422	0.2517
Att	Υ	0.2165	0.2212	0.2383	0.2338

Notes:

- 1. The tolerance of luminous intensity (Iv) is $\pm 15\,\%$.
- 2. The tolerance of CIE Coordinates(X,Y) \pm 0.01.
- 3. This specification is preliminary.
- 4. This specification is a standard specification of our factory, can make in accordance with customer's special requirement.

Part No.: \$3014CPWD-028 Prepared by: Lily Rev.: A Checked by: Wuguangfei

XY chromaticity coordinate



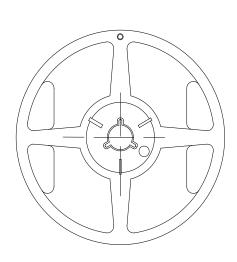
Part No.: S3014CPWD-028 Prepared by: Lily

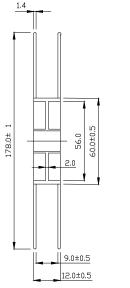
Rev.: A Checked by: Wuguangfei

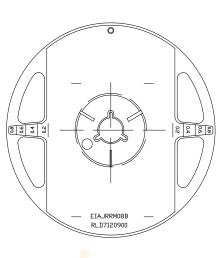
3014 Series SMD Top LED Lamps Packaging Specifications

Feeding Direction

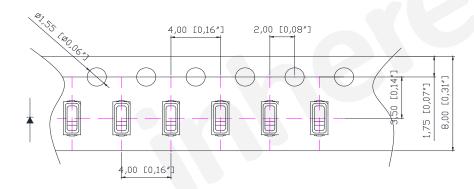








Dimensions of Tape (Unit: mm)



Notes:

- 1. Empty component pockets are sealed with top cover tape;
- 2. The maximum number of missing lamps is two;
- 3. The cathode is oriented towards the tape sprocket hole in accordance with ANSI/EIA RS-481 specifications.
- 4. 4,000pcs/Reel.

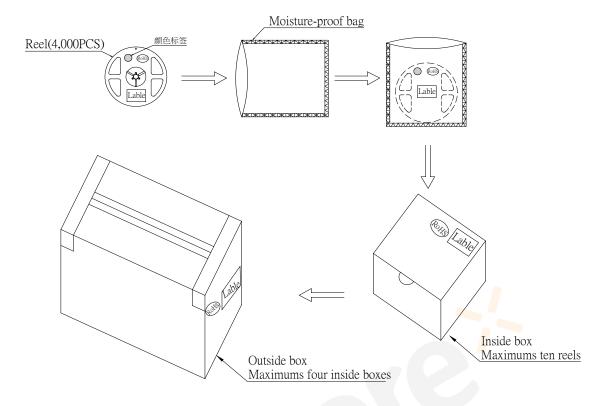
Part No.: S3014CPWD-028

Prepared by: Lily

Rev.: A Checked by: Wuguangfei

3014 Series SMD Chip LED Lamps Packaging Specifications

Packaging specifications



Notes:

Reeled products (numbers of products are 4,000pcs) packed in a seal off moisture-proof bag along with a desiccant one by one, ten moisture-proof bag of maximums (total maximum number of products are 40,000pcs) packed in an inside box (about size: 240x 230x 130mm) and four inside boxes of maximums are put in the outside box (about size: 545mm x 260mm x 250mm) Together with buffer material, and it is packed. (Part No., Lot No., quantity should appear on the label on the moisture-proof bag, part No. And quantity should appear on the label on the cardboard box.) The number of the loading steps of outside box (cardboard box) has it to three steps.

Part No.: S3014CPWD-028

Prepared by: Lily

Rev.: A Checked by: Wuguangfei

11/11