Specifications for Approval

Custor	mer Part No.:					
Inhere	Part No.: S2018CHAMGBT-001					
Part N	ame: 2018 橙绿蓝三色 LED					
Spec Is	Spec Issue Date: 2018-07-17					
Revisio	on No.: A					
To Customer: We submit herewith t Sample Electrical Charact Soldering recomm Prepared by: Lily Date: 2018-07-17	eristics Curve Internal Circu	LED Dimension				
Customer Opinion Approve and no ol Reject with the fol						



东莞市银河光电有限公司 DongGuan Inhere Opto CO.,LTD. 地址:东莞市莞城科技园 D 幢 ADD:Guancheng Science & Technology Park, DongGuan TEL: 0769-23320868 FAX: 0769-23320878

E-mail: bill@inhereopto.com Http://www.inhereopto.com

Features

 $2.0 mm \ x \ 1.8 mm \ SMT \ LED$, $0.8 mm \ thickness$

Low power consumption

Wide view angle

Package: 3000pcs/reel

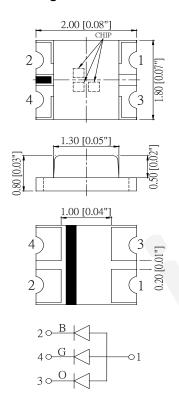
RoHS Compliant

Applications

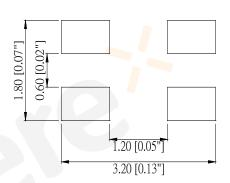
Ideal for back light and indicator

Various colors and lens types available

Package outlines



Recommend Pad Layout





Part No.	Emitted color	Dice	Lens color
	Orange	AlGaInP	
S2018CHAMGBT-001	Green	InGaN/GaN	Water transparent
	Blue	InGaN/GaN	

Notes:

All dimensions are in millimeters (inches);

Tolerances are ± 0.1 mm (0.004inch) unless otherwise noted.

Part No.: S2018CHAMGBT-001 Prepared by: Lily Rev.: A Checked by: Tom 2 / 13

Absolute Maximum Ratings (Ta=25℃)

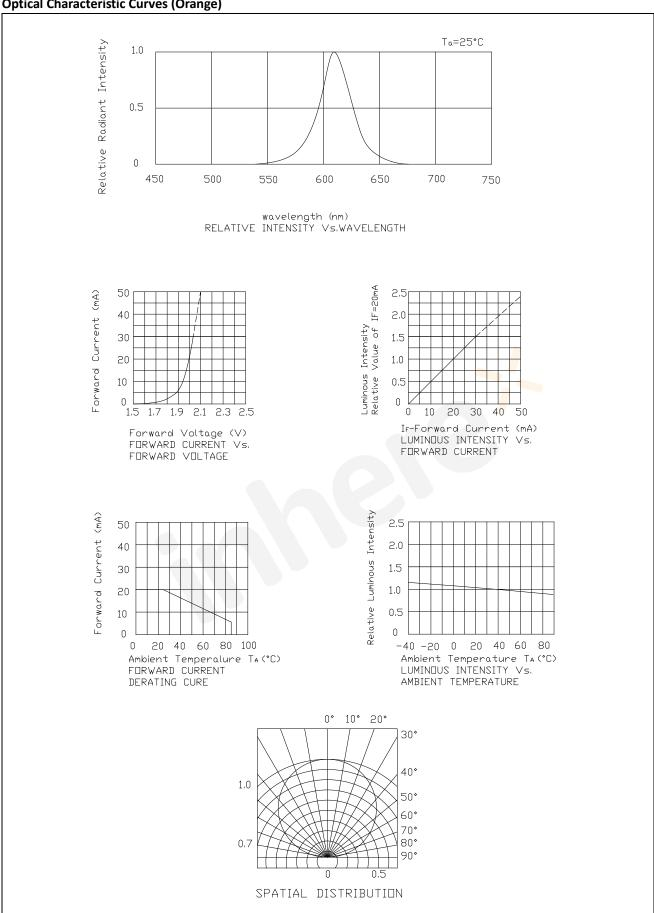
Downwater	Symbol	Value			1115
Parameter		0	G	В	Unit
Power dissipation	Pd	72	72 111 111		mW
Forward current	If	30			mA
Reverse voltage	Vr	5			V
Operating temperature	Тор	-40 ~+80)	°C
Storage temperature	Tstg	-40 ~+85		5	$^{\circ}$
Peak pulsing current (1/8 duty f=1kHz)	Ifp	125			mA

Electro-Optical Characteristics (Ta=25℃)

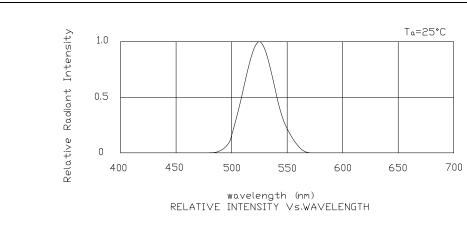
Parameter	Test	Symbol		Value			11-2
Parameter	Condition			Min	Тур	Max	Unit
			0		610		
Wavelength at peak emission	If=20mA	λр	G		516		nm
			В		465		
			0		20		
Spectral half bandwidth	If=20mA	Δλ	G		33		nm
			В		25		
			0	600		610	
Dominant wavelength	If=20mA	λd	G	520		530	nm
			В	465		475	
			0	1.8		2.4	
Forward voltage	If=20mA	Vf	G	2.8		3.7	V
			В	2.8		3.7	
			0	100	160		
Luminous intensity	If=20mA	lv	G	320	500		mcd
			В	100	160		
Viewing angle at 50% Iv	If=10mA	2 θ 1	/2		120		Deg
Reverse current	Vr=5V	lr				10	μΑ

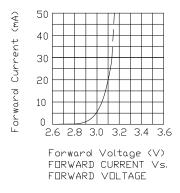
Part No.: S2018CHAMGBT-001 Prepared by: Lily

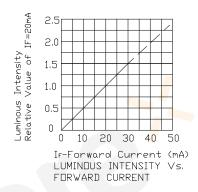
Optical Characteristic Curves (Orange)

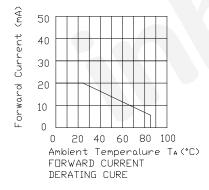


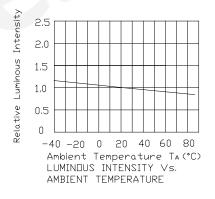
Optical Characteristic Curves (Green)

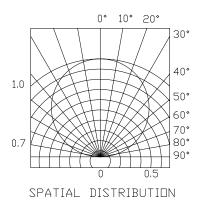




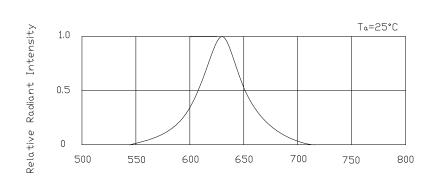




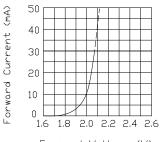




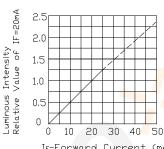
Optical Characteristic Curves (Blue)



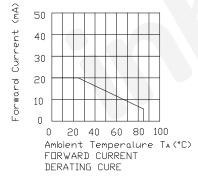
wavelength (nm)
RELATIVE INTENSITY Vs.WAVELENGTH



Forward Voltage (V) FORWARD CURRENT Vs. FORWARD VOLTAGE



IF-Forward Current (mA) LUMINDUS INTENSITY Vs. FORWARD CURRENT



2.5

1.5

1.0

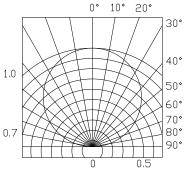
1.0

-40 -20 0 20 40 60 80

Ambient Temperature Ta (°C)

LUMINOUS INTENSITY Vs.

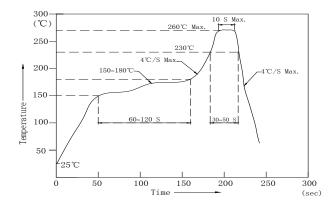
AMBIENT TEMPERATURE



SPATIAL DISTRIBUTION

Reflow Profile

■ Reflow Temp/Time



Notes:

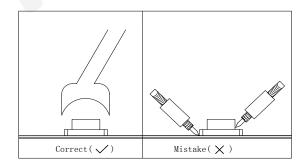
- 1. We recommend the reflow temperature 245 $^{\circ}$ C (±5 $^{\circ}$ C).the maximum soldering temperature should be limited to 260 $^{\circ}$ C.
- 2. Don't cause stress to the epoxy resin while it is exposed to high temperature.
- 3. Number of reflow process shall be 2 times or less.

■Soldering iron

Basic spec is \leq 5sec when 320°C (±20°C). If temperature is higher, time should be shorter (+10°C \rightarrow -1sec). Power dissipation of iron should be smaller than 20W, and temperatures should be controllable .Surface temperature of the device should be under 350°C.

■Rework

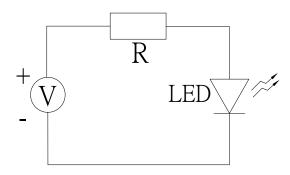
- 1. Customer must finish rework within 5 sec under 340°C.
- 2. The head of iron cannot touch copper foil
- 3. Twin-head type is preferred.



■ Avoid rubbing or scraping the resin by any object, during high temperature, for example reflow solder etc.

Test circuit and handling precautions

■ Test circuit



■ Handling precautions

1. Over-current-proof

Customer must apply resistors for protection; otherwise slight voltage shift will cause big current change (Burn out will happen).

2. Storage

2.1 It is recommended to store the products in the following conditions:

Humidity: 60% R.H. Max.

Temperature: 5°C~30°C

2.2 Shelf life in sealed bag: 12 month at $<5^{\circ}\text{C}^{\sim}30^{\circ}\text{C}$ and <30% R.H. after the package is opened, the products should be used within a week or they should be keeping to stored at \leq 20 R.H. with zip-lock sealed.

3. Baking

It is recommended to baking before soldering when the pack is unsealed after 72hrs. The Conditions are as followings:

- $3.1 60\pm3$ °C x ($12\sim24$ hrs) and <5%RH, taped reel type
- 3.2 100±3°C x (45min~1hr), bulk type
- 3.3 130±3°C x (15~30min), bulk type

Test Items and Results of Reliability

Test Item	Test Conditions	Standard Test Method	Note	Number of Test
Reflow Soldering	Ta=260±5 ℃ ,Time=10±2S	JB/T 10845-2008	3times	0/22
Salt Atmosphere	Ta=35±3℃,PH=6.5~7.2	GB/T 2423.17-2008	24hrs	0/22
Temperature Cycling	-40±5°C 30±1min ↑→(25°C/5±1min)↓ 100±5°C 30±1min	GB/T 2423.22-2012	100cycles	0/22
Thermal Shock	Ta=- 40 ± 5 $^{\circ}$ C \sim 100 ±5 $^{\circ}$ C, 15 \pm 1min dwell	GB/T 2423.22-2012	100cycles	0/22
High Humidity High Temp. Cycling	Ta=30 \pm 5 $^{\circ}$ C \sim 65 \pm 5 $^{\circ}$ C, 90 \pm 5%RH,24hrs/1cycle	GB/T 2423.4-2008	10cycles	0/22
High Humidity High Temp. Storage Life	Ta=85±5℃,ψ(%)=85±5%RH	GB/T 2423.3-2006	1000hrs	0/22
High Temperature Storage Life	Ta=100±5℃,non-operating	GB/T 2423.2-2008	1000hrs	0/22
Low Temperature Storage Life	Ta=-40±5℃,non-operating	GB/T 2423.1-2008	1000hrs	0/22
Life Test	Ta=26±5℃,@20mA, ψ(%)=25%RH∼55%RH		1000hrs	0/22
High Humidity High Temp. Operating Life	Ta=85±5˚C ,@20mA, ψ(%)=85%RH	GB/T 2423.3-2006	500hrs	0/22
Low Temperature Operating Life	Ta=-20±5℃,@20mA	GB/T 2423.1-2008	1000hrs	0/22

Part No.: S2018CHAMGBT-001 Prepared by: Lily Rev.: A Checked by: Tom 9 / 13

Forward Voltage Rank Combination (IF=20mA)

R	lank	Min.	Max.	Unit
Orange		1.8	2.4	
	f	2.8	3.1	
Green	g	3.1	3.4	
	h	3.4	3.7	V
	f	2.8	3.1	
Blue	g	3.1	3.4	
	h	3.4	3.7	

Luminous Intensity Rank Combination (IF=20mA)

F	Rank	Min.	Max.	Unit
	J	100	125	
	К	125	160	
Orange	L	160	200	
	М	200	250	
	N	250		
	О	320	400	
	Р	400	500	
Green	Q	500	630	mcd
	R	630	800	
	S	800	-	
	J	100	125	
Blue	К	125	160	
	L	160	200	
	М	200	250	
	N	250		

Part No.: S2018CHAMGBT-001 Prepared by: Lily

Dominant wavelength Rank Combination (IF=20mA)

1	Rank	Min.	Max.	Unit
Orange	р	600	605	
	q	605	610	
	U	520	522.5	
Croon	V	522.5	525	
Green	W	525	527.5	
	х	527.5	530	nm
	G	465	467.5	
	Н	467.5	470	No.
	ı	470	472.5	
	J	472.5	475	

Group Name on Label (Example DATA: □Lp gQV gJG 20)							
DATA: □L	p gQV gJG 20	Vf(V)	lv (mcd)	λd (nm)	Test Condition		
Orange	□ → L → p → 20	1.8~2.4	160~200	600~605			
Green	g → Q → V → 20	3.1~3.4	500~630	522.5~525	IF=20mA		
Blue	g → J→G→20	3.1~3.4	100~125	465~467.5			

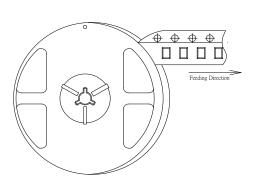
Notes:

- 1.The tolerance of luminous intensity (Iv)is $\pm 15\,\%$.
- 2. The tolerance of dominant wavelength is ± 1 nm.
- 3. This specification is preliminary.
- 4. This specification is a standard specification of our factory, can make in accordance with customer's special requirement.

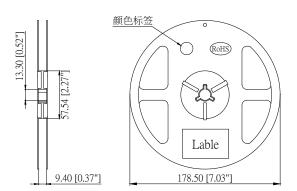
Part No.: S2018CHAMGBT-001 Prepared by: Lily Rev.: A Checked by: Tom 11 / 13

2018 Series SMD Chip LED Lamps Packaging Specifications

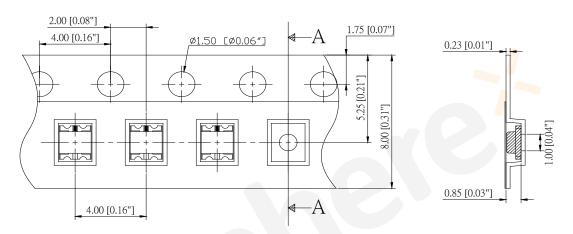
Feeding Direction



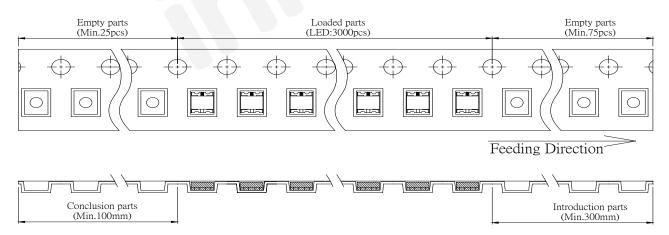
Dimensions of Reel (Unit: mm)



Dimensions of Tape (Unit: mm)



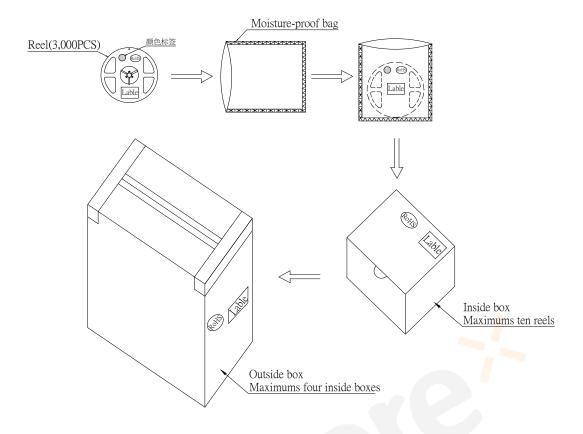
Arrangement of Tape



Notes:

- 1. Empty component pockets are sealed with top cover tape;
- 2. The maximum number of missing lamps is two;
- 3. The cathode is oriented towards the tape sprocket hole in accordance with ANSI/EIA RS-481 specifications.
- 4. 3,000pcs/Reel.

2018 Series SMD Chip LED Lamps Packaging Specifications



Notes:

Reeled products (numbers of products are 3,000pcs) packed in a seal off moisture-proof bag along with a desiccant one by one, ten moisture-proof bag of maximums (total maximum number of products are 30,000pcs) packed in an inside box (about size: 240x 230x 130mm) and four inside boxes of maximums are put in the outside box (about size: 545mm x 260mm x 250mm) Together with buffer material, and it is packed. (Part No., Lot No., quantity should appear on the label on the moisture-proof bag, part No. and quantity should appear on the label on the cardboard box.) The number of the loading steps of outside box (cardboard box) has it to three steps.

Part No.: S2018CHAMGBT-001

Prepared by: Lily

Rev.: A Checked by: Tom 13 / 13