Specifications for Approval

Customer Part No.:

Inhere Part No	.: S1615BHRGBT-001						
Part Name: 16	Part Name: 1615 红绿蓝三色 LED						
Spec Issue Date	Spec Issue Date: 2018-07-06						
Revision No.: A							
	:=======						
To Customer:							
We submit herewith the followi	ng information for your approv	val:					
·	•	LED Dimension					
■ Electrical Characteristics Cu		t Diagram					
■ Soldering recommendation							
Prepared by: Lily	Checked by: Tom	Approved by: Wangxiaojun					
Date: 2018-07-06	Date: 2018-07-06	Date: 2018-07-06					
Customer Opinion							
Approve and no objection							
Reject with the following rea	ason:						



东莞市银河光电有限公司 DongGuan Inhere Opto CO.,LTD. 地址:东莞市莞城科技园 D 幢 ADD:Guancheng Science & Technology Park, DongGuan TEL: 0769-23320868 FAX: 0769-23320878

E-mail: bill@inhereopto.com Http://www.inhereopto.com

Features

1.6mm x 1.5mm SMD LED, 0.6mm thickness

Low power consumption

Wide view angle

Package: 4000pcs/reel

RoHS Compliant

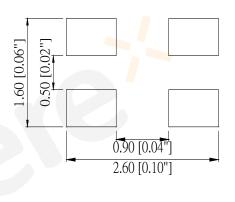
Applications

Ideal for back light and indicator

Various colors and lens types available

Package outlines

Recommend Pad Layout





Part No.	Emitted color	Dice	Lens color
	Red	AlGaInP	
S1615BHRGBT-001	Green	InGaN/GaN	Water transparent
	Blue	InGaN/GaN	

Notes:

- 1. All dimensions are in millimeters (inches);
- 2. Tolerances are ± 0.1 mm (0.004inch) unless otherwise noted.

Part No.: S1615BHRGBT-001 Prepared by: Lily Rev.: A Checked by: Tom

Absolute Maximum Ratings (Ta=25℃)

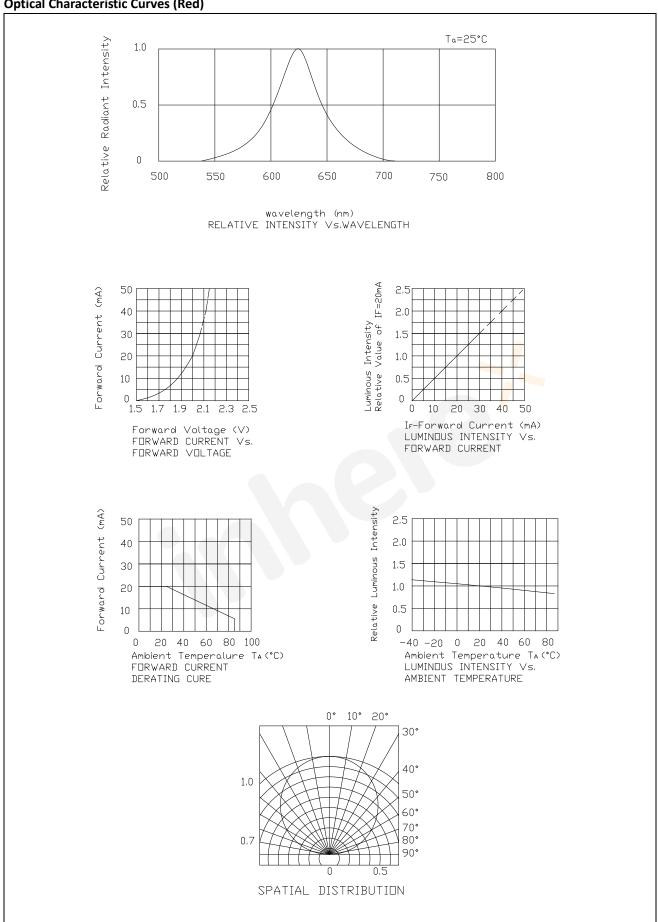
Dayamahar	Completel	Value			
Parameter	Symbol	R	G	В	Unit
Power dissipation	Pd	72	72 111 111		mW
Forward current	If	30			mA
Reverse voltage	Vr	5			V
Operating temperature	Тор	-40 ~+80			°C
Storage temperature	Tstg	-40 ~+85		5	°C
Peak pulsing current (1/8 duty f=1kHz)	Ifp		125		mA

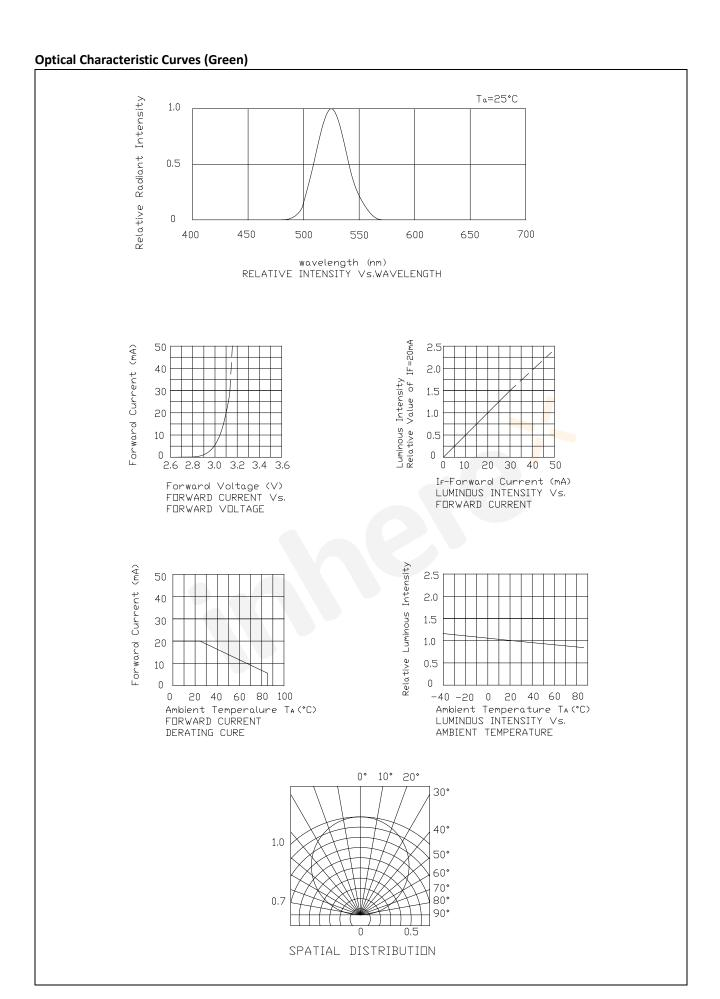
Electro-Optical Characteristics (Ta=25°C)

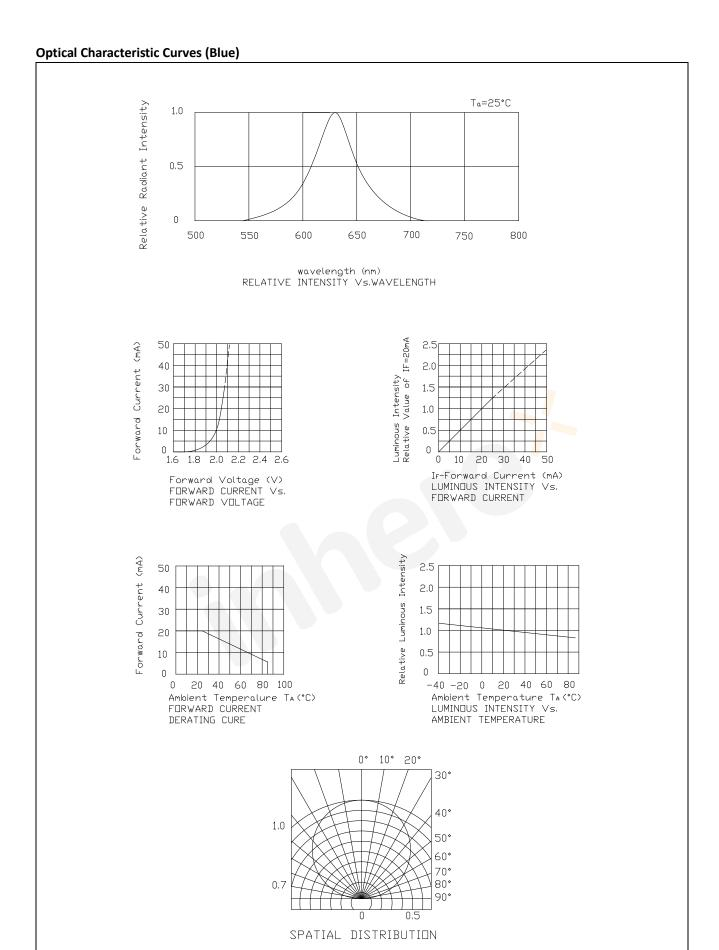
Parameter	Test	Symbol		Value			Unit
Parameter	Condition			Min	Тур	Max	Oilit
			R		647	-	
Wavelength at peak emission	If=20mA	λр	G		515		nm
			В		465		
			R		21		
Spectral half bandwidth	If=20mA	Δλ	G		35		nm
			В		25		
			R	625		635	
Dominant wavelength	If=20mA	λd	G	520		530	nm
			В	465		475	
			R	1.8		2.4	
Forward voltage	If=20mA	Vf	G	2.8		3.7	V
			В	2.8		3.7	
			R	63	100		
Luminous intensity	If=20mA	lv	G	320	510		mcd
			В	100	150		
Viewing angle at 50% Iv	If=10mA	2 θ 1	/2		120		Deg
Reverse current	Vr=5V	lr				10	μΑ

Part No.: S1615BHRGBT-001 Prepared by: Lily Rev.: A Checked by: Tom

Optical Characteristic Curves (Red)

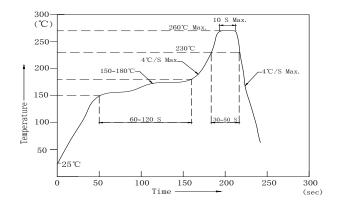






Reflow Profile

■ Reflow Temp/Time



Notes:

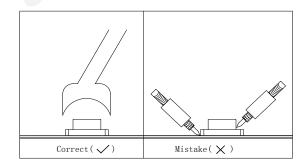
- 1. We recommend the reflow temperature 245 $^{\circ}$ C (±5 $^{\circ}$ C).the maximum soldering temperature should be limited to 260 $^{\circ}$ C.
- 2. Don't cause stress to the epoxy resin while it is exposed to high temperature.
- 3. Number of reflow process shall be 2 times or less.

■Soldering iron

Basic spec is \leq 5sec when 320°C (±20°C). If temperature is higher, time should be shorter (+10°C \rightarrow -1sec). Power dissipation of iron should be smaller than 20W, and temperatures should be controllable .Surface temperature of the device should be under 350°C.

■Rework

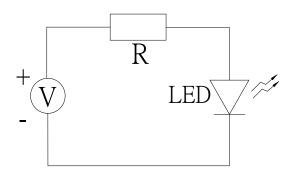
- 1. Customer must finish rework within 5 sec under 340°C.
- 2. The head of iron cannot touch copper foil
- 3. Twin-head type is preferred.



■ Avoid rubbing or scraping the resin by any object, during high temperature, for example reflow solder etc.

Test circuit and handling precautions

■ Test circuit



■ Handling precautions

1. Over-current-proof

Customer must apply resistors for protection; otherwise slight voltage shift will cause big current change (Burn out will happen).

2. Storage

2.1 It is recommended to store the products in the following conditions:

Humidity: 60% R.H. Max.

Temperature: 5°C~30°C

2.2 Shelf life in sealed bag: 12 month at $<5^{\circ}\text{C}^{\sim}30^{\circ}\text{C}$ and <30% R.H. after the package is opened, the products should be used within a week or they should be keeping to stored at \leq 20 R.H. with zip-lock sealed.

3. Baking

It is recommended to baking before soldering when the pack is unsealed after 72hrs. The Conditions are as followings:

 $3.1 60\pm3$ °C x ($12\sim24$ hrs) and <5%RH, taped reel type

3.2 100±3°C x (45min~1hr), bulk type

3.3 130±3°C x (15~30min), bulk type

Test Items and Results of Reliability

Test Item	Test Conditions	Standard Test Method	Note	Number of Test
Reflow Soldering	Ta=260±5 ℃ ,Time=10±2S	JB/T 10845-2008	3times	0/22
Salt Atmosphere	Ta=35±3℃,PH=6.5~7.2	GB/T 2423.17-2008	24hrs	0/22
Temperature Cycling	-40±5°C 30±1min ↑→(25°C/5±1min)↓ 100±5°C 30±1min	GB/T 2423.22-2012	100cycles	0/22
Thermal Shock	Ta=- 40 ± 5 $^{\circ}$ C \sim 100 ±5 $^{\circ}$ C, 15 \pm 1min dwell	GB/T 2423.22-2012	100cycles	0/22
High Humidity High Temp. Cycling	Ta=30 \pm 5 $^{\circ}$ C \sim 65 \pm 5 $^{\circ}$ C, 90 \pm 5%RH,24hrs/1cycle	GB/T 2423.4-2008	10cycles	0/22
High Humidity High Temp. Storage Life	Ta=85±5℃,ψ(%)=85±5%RH	GB/T 2423.3-2006	1000hrs	0/22
High Temperature Storage Life	Ta=100±5℃,non-operating	GB/T 2423.2-2008	1000hrs	0/22
Low Temperature Storage Life	Ta=-40±5℃,non-operating	GB/T 2423.1-2008	1000hrs	0/22
Life Test	Ta=26±5℃,@20mA, ψ(%)=25%RH∼55%RH		1000hrs	0/22
High Humidity High Temp. Operating Life	Ta=85±5˚C ,@20mA, ψ(%)=85%RH	GB/T 2423.3-2006	500hrs	0/22
Low Temperature Operating Life	Ta=-20±5℃,@20mA	GB/T 2423.1-2008	1000hrs	0/22

Part No.: S1615BHRGBT-001 Prepared by: Lily

Rev.: A Checked by: Tom

Forward Voltage Rank Combination (IF=20mA)

Rank		Min.	Max.	Unit
Red		1.8	2.4	
	f	2.8	3.1	
Green	g	3.1	3.4	
	h	3.4	3.7	V
	f	2.8	3.1	
Blue	g	3.1	3.4	
	h	3.4	3.7	

Luminous Intensity Rank Combination (IF=20mA)

R	ank	Min.	Max.	Unit
	н	63	80	
	I	80	100	
Red	J	100	125	
	К	125	160	
	L	160	1-	
	0	320	400	
	Р	400	500	
Green	Q	500	630	mcd
	R	630	800	
	S	800		
	J	100	125	
	К	125	160	
Blue	L	160	200	
	М	200	250	
	N	250		

Part No.: S1615BHRGBT-001 Prepared by: Lily Rev.: A Checked by: Tom

Dominant Wavelength Rank Combination (IF=20mA)

R	ank	Min.	Max.	Unit
Dod	u	625	630	
Red	V	630	635	
	U	520	522.5	
Constant	V	522.5	525	
Green	W	525	527.5	
	Х	527.5	530	nm
	G	465	467.5	
Blue	Н	467.5	470	/
	ı	470	472.5	
	J	472.5	475	

Group Name on Label (Example DATA: □Jv fQU fKH 20)

DATA:	Jv fQU fKH 20	Vf(V)	lv (mcd)	λd (nm)	Test Condition
Red	□→J→v→20	1.8~2.4	100~125	630~635	
Green	f → Q → U → 20	2.8~3.1	500~630	520~522.5	IF=20mA
Blue	f→K→H→20	2.8~3.1	125~160	467.5~470	

Notes:

- 1.The tolerance of luminous intensity (Iv)is $\pm 15\,\%$.
- 2. The tolerance of dominant wavelength is ±1nm.
- 3. This specification is preliminary.
- 4. This specification is a standard specification of our factory, can make in accordance with customer's special requirement.

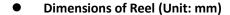
Part No.: S1615BHRGBT-001

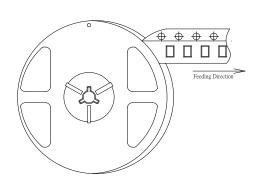
Prepared by: Lily

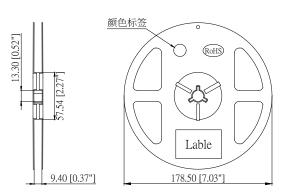
Rev.: A Checked by: Tom

1615 Series SMD Chip LED Lamps Packaging Specifications

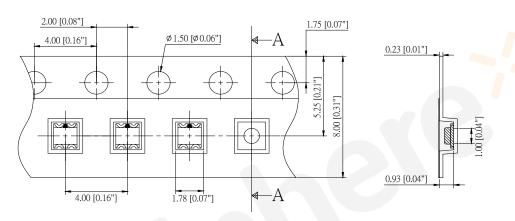
Feeding Direction



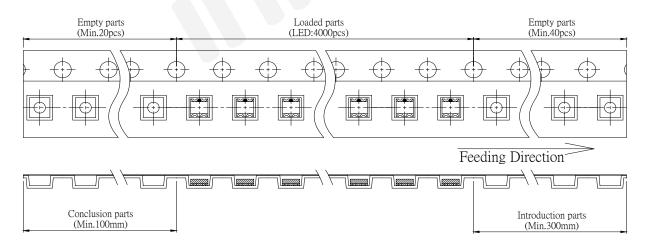




• Dimensions of Tape (Unit: mm)



Arrangement of Tape



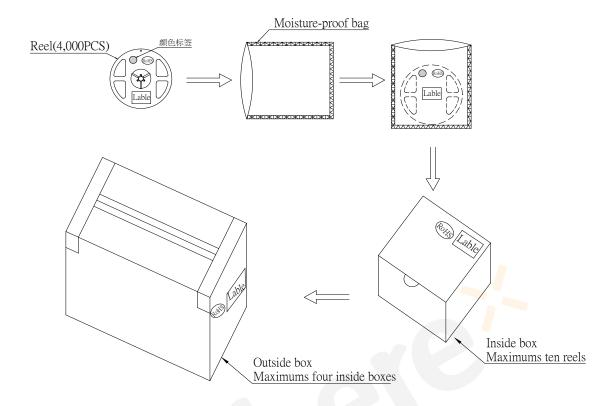
Notes:

- 1. Empty component pockets are sealed with top cover tape;
- 2. The maximum number of missing lamps is two;
- 3. The cathode is oriented towards the tape sprocket hole in accordance with ANSI/EIA RS-481 specifications.
- 4. 4,000pcs/Reel.

Part No.: S1615BHRGBT-001 Prepared by: Lily Rev.: A Checked by: Tom

1615 Series SMD Chip LED Lamps Packaging Specifications

Packaging specifications



Notes:

Reeled products (numbers of products are 4,000pcs) packed in a seal off moisture-proof bag along with a desiccant one by one, ten moisture-proof bag of maximums (total maximum number of products are 40,000pcs) packed in an inside box (about size: 240x 230x 130mm) and four inside boxes of maximums are put in the outside box (about size: 545mm x 260mm x 250mm) Together with buffer material, and it is packed. (Part No., Lot No., quantity should appear on the label on the moisture-proof bag, part No. And quantity should appear on the label on the cardboard box.) The number of the loading steps of outside box (cardboard box) has it to three steps.

Part No.: S1615BHRGBT-001

Prepared by: Lily

Rev.: A Checked by: Tom