# **Specifications for Approval**

Customer Part No.:

Inhere Part No.: S2018CHMAMGT-001

Part Name: 2018 橙绿双色 LED

Spec Issue Date: 2018-07-18

Revision No.: A

Ne submit herewit	h the following in	formation for your a	approval:
Sample	OQC Inspe	ction Record	LED Dimension
Electrical Char	acteristics Curve	Internal	Circuit Diagram
Soldering reco	mmendation		
Prepared by: Lily	Cł	necked by: Tom	Approved by: Wangxiaoju
Date: 2018-07-18	Da	ate: 2018-07-18	Date: 2018-07-18

\_\_\_\_\_

- Approve and no objection
- Reject with the following reason:



东莞市银河光电有限公司 DongGuan Inhere Opto CO.,LTD. 地址:东莞市莞城科技园D幢 ADD:Guancheng Science & Technology Park, DongGuan TEL: 0769-23320868 FAX: 0769-23320878 E-mail: bill@inhereopto.com Http://www.inhereopto.com

#### Features

2.0mm x 1.8mm SMD LED, 0.8mm thickness

Low power consumption

Wide view angle

Package: 3000pcs/reel

**RoHS** Compliant

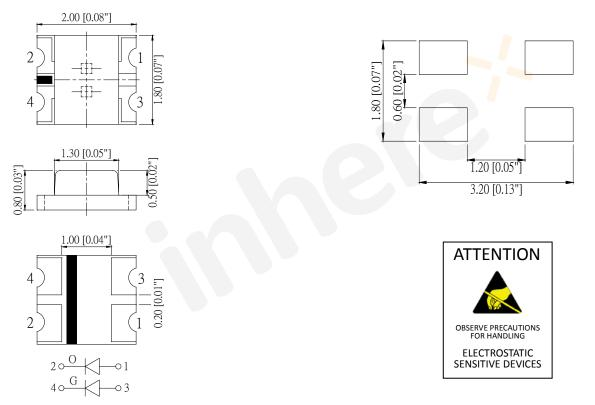
## Applications

Ideal for back light and indicator

Various colors and lens types available

#### **Package outlines**

## **Recommend Pad Layout**



Part No.	Emitted color	Dice	Lens color
	Orange	AlGaInP	
S2018CHMAMGT-001	Green	InGaN/GaN	Water transparent

Notes:

- 1. All dimensions are in millimeters (inches);
- 2. Tolerances are  $\pm$ 0.1mm (0.004inch) unless otherwise noted.

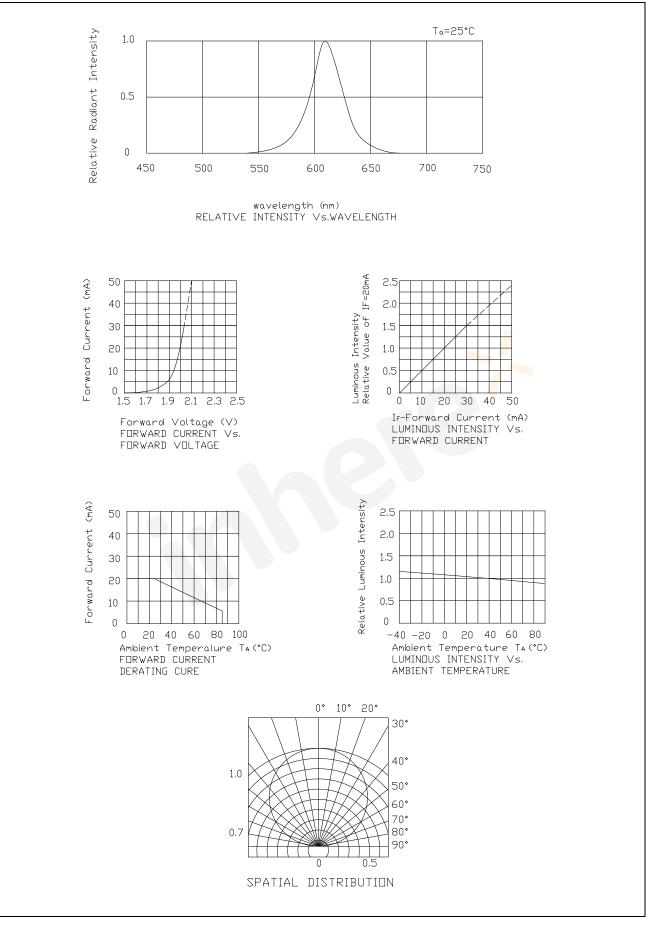
# Absolute Maximum Ratings (Ta=25℃)

Devementer	Symbol	Value		11
Parameter	Symbol	0	G	Unit
Power dissipation	Pd	72	111	mW
Forward current	lf	30		mA
Reverse voltage	Vr	5		V
Operating temperature	Тор	-40 ~+80		°C
Storage temperature	Tstg	-40 ~+85		°C
Peak pulsing current (1/8 duty f=1kHz)	lfp	125		mA
Electro-Optical Characteristics (Ta=25°C)				

# Electro-Optical Characteristics (Ta=25℃)

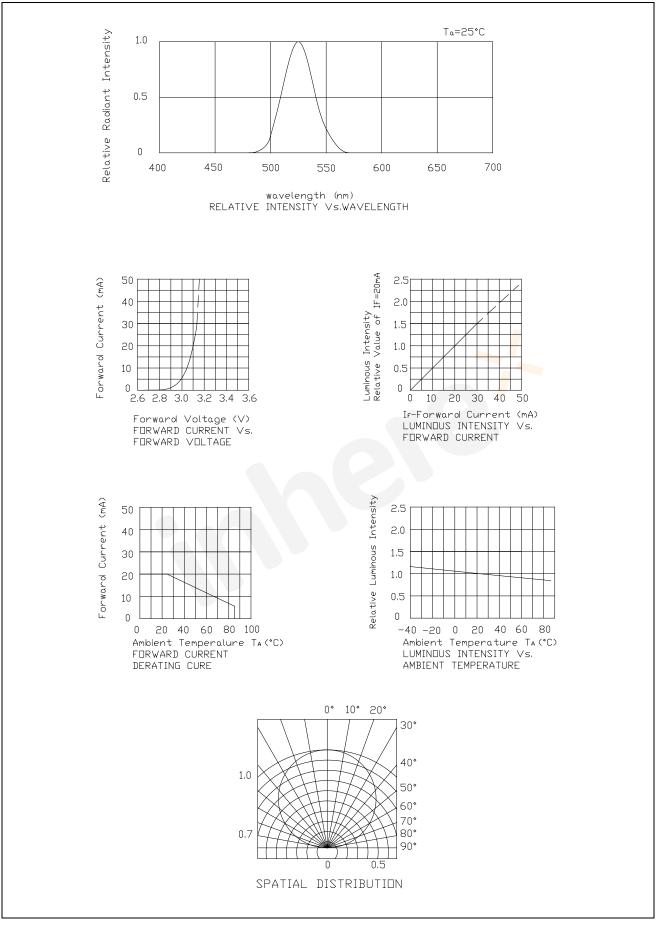
Parameter	Test	Symbol		Value			Unit
Parameter	Condition	Symb		Min	Тур	Max	Unit
Wavelength at peak emission	lf=20mA	λр	0		610		nm
	1-2011A	Ϋ́́Ρ	G		517		
Spectral half bandwidth	lf=20mA	$\bigtriangleup \lambda$	0		19		nm
	IT=20mA	$\Delta \Lambda$	G		35		11111
Dominant wavelength	lf=20mA	If=20mA $\lambda$ d	0	600		610	nm
			G	520		530	
Forward voltage	lf=20mA	Vf	0	1.8		2.4	V
	11-2011A	VI	G	2.8		3.7	v
Luminous intensity	lf=20mA lv	by.	0	100	160		mcd
		G	320	500		meu	
Viewing angle at 50% Iv	lf=10mA	<b>2</b> θ <b>1</b>	/2		120		Deg
Reverse current	Vr=5V	Ir				10	μΑ

# **Optical Characteristic Curves (Orange)**



Part No.: S2018CHMAMGT-001 Prepared by: Lily Rev.: A Checked by: Tom Date: 2018-07-18 Approved by: Wangxiaojun

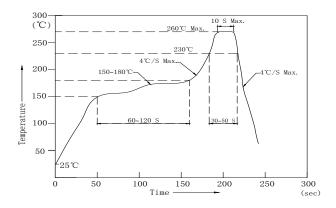
#### **Optical Characteristic Curves (Green)**



Part No.: S2018CHMAMGT-001 Prepared by: Lily Rev.: A Checked by: Tom Date: 2018-07-18 Approved by: Wangxiaojun

#### **Reflow Profile**

■ Reflow Temp/Time



#### Notes:

- 1. We recommend the reflow temperature 245  $^\circ C$  (±5  $^\circ C$ ).the maximum soldering temperature should be limited to 260  $^\circ C$ .
- 2. Don't cause stress to the epoxy resin while it is exposed to high temperature.
- 3. Number of reflow process shall be 2 times or less.

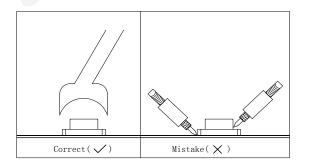
#### ■Soldering iron

Basic spec is ≤ 5sec when 320°C (±20°C). If temperature is higher, time should be shorter (+10°C → -1sec).

Power dissipation of iron should be smaller than 20W, and temperatures should be controllable .Surface temperature of the device should be under 350°C.

#### Rework

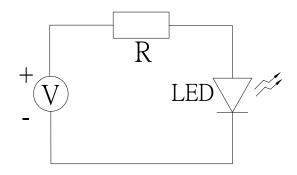
- 1. Customer must finish rework within 5 sec under 340°C.
- 2. The head of iron cannot touch copper foil
- 3. Twin-head type is preferred.



Avoid rubbing or scraping the resin by any object, during high temperature, for example reflow solder etc.

#### Test circuit and handling precautions

Test circuit



#### Handling precautions

#### 1. Over-current-proof

Customer must apply resistors for protection; otherwise slight voltage shift will cause big current change (Burn out will happen).

#### 2. Storage

#### 2.1 It is recommended to store the products in the following conditions:

Humidity: 60% R.H. Max.

Temperature: 5°C~30°C

- 2.2 Shelf life in sealed bag: 12 month at  $<5^{\circ}C^{\sim}30^{\circ}C$  and <30% R.H. after the package is opened, the products should be used within a week or they should be keeping to stored at  $\leq$  20 R.H. with zip-lock sealed.
- 3. Baking

It is recommended to baking before soldering when the pack is unsealed after 72hrs. The Conditions are as followings:

- 3.1 60±3°C x (12~24hrs) and <5%RH, taped reel type
- 3.2 100±3°C x (45min~1hr), bulk type
- 3.3 130±3°C x (15~30min), bulk type

## Test Items and Results of Reliability

Test Item	Test Conditions	est Conditions Test Method		Number of Test
Reflow Soldering	Ta=260±5 ℃,Time=10±2S	JB/T 10845-2008	3times	0/22
Salt Atmosphere	Ta=35±3℃,PH=6.5~7.2	GB/T 2423.17-2008	24hrs	0/22
Temperature Cycling	-40±5℃ 30±1min 个→(25℃/5±1min)↓ 100±5℃ 30±1min	GB/T 2423.22-2012	100cycles	0/22
Thermal Shock	Ta=-40±5℃ $\sim$ 100±5℃, 15±1min dwell	GB/T 2423.22-2012	100cycles	0/22
High Humidity High Temp. Cycling	Ta=30±5℃~65±5℃, 90±5%RH,24hrs/1cycle	GB/T 2423.4-2008	10cycles	0/22
High Humidity High Temp. Storage Life	Ta=85±5°C,ψ(%)=85±5%RH	GB/T 2423.3-2006	1000hrs	0/22
High Temperature Storage Life	Ta=100±5℃,non-operating	GB/T 2423.2-2008	1000hrs	0/22
Low Temperature Storage Life	Ta=-40±5℃,non-operating	GB/T 2423.1-2008	1000hrs	0/22
Life Test	Ta=26±5℃,@20mA, ψ(%)=25%RH~55%RH		1000hrs	0/22
High Humidity High Temp. Operating Life	Ta=85±5℃,@20mA, ψ(%)=85%RH	GB/T 2423.3-2006	500hrs	0/22
Low Temperature Operating Life	Ta=-20±5℃,@20mA	GB/T 2423.1-2008	1000hrs	0/22

#### Forward Voltage Rank Combination (IF=20mA)

Rar	nk	Min.	Max.	Unit
Orange		1.8	2.4	
	f	2.8	3.1	
Green	g	3.1	3.4	V
	h	3.4	3.7	

#### Luminous Intensity Rank Combination (IF=20mA)

Rai	nk	Min.	Max.	Unit	
Orange	J	100	125		
	К	125	160		
	L	160	200		
	М	200	250		
	N	250		mcd	
	0	320	400	incu	
	Р	400	500		
Green	Q	500	630		
	R	630	800		
	S	800	-		
Dominant wavelength Rank Combination (IF=20mA)					

# Dominant wavelength Rank Combination (IF=20mA)

Ra	nk	Min.	Max.	Unit
Orongo	р	600	605	
Orange q	q	605	610	
	U 520	520	522.5	
Green	V	522.5	525	nm
	W	525	527.5	
	Х	527.5	530	

#### Group Name on Label (Example DATA: DLp fQU 20)

DATA:	□Lp fQU 20	Vf(V)	lv (mcd)	λd (nm)	Test Condition
Orange	□→L→p→20	1.8~2.4	160~200	600~605	15, 20 4
Green	f→Q→U→20	2.8~3.1	500~630	520~522.5	IF=20mA

Notes:

1.The tolerance of luminous intensity (Iv )is  $\pm 15~\%$  .

2. The tolerance of dominant wavelength is  $\pm 1$ nm.

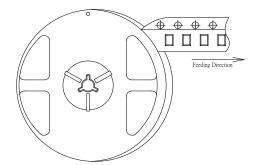
3. This specification is preliminary.

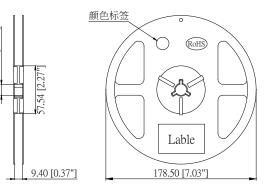
4. This specification is a standard specification of our factory, can make in accordance with customer's special requirement.

#### 2018 Series SMD Chip LED Lamps Packaging Specifications

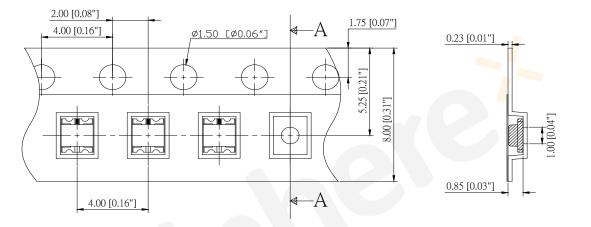
Feeding Direction

Dimensions of Reel (Unit: mm)



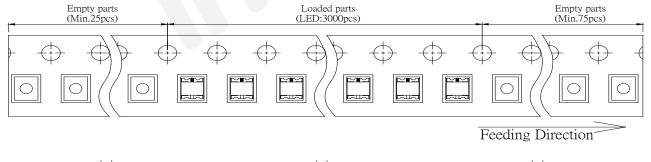


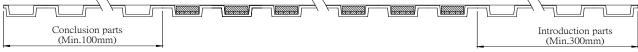
## • Dimensions of Tape (Unit: mm)



13.30 [0.52"

#### Arrangement of Tape

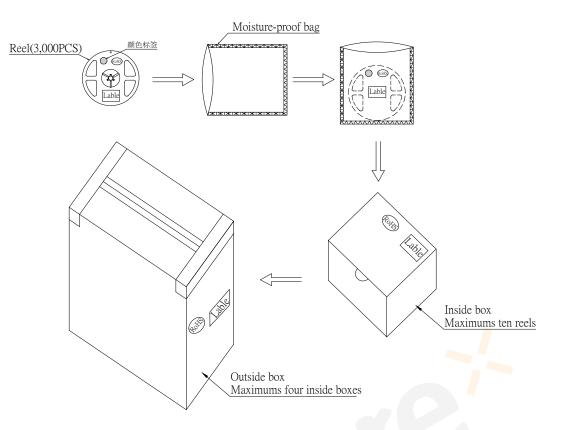




Notes:

- 1. Empty component pockets are sealed with top cover tape;
- 2. The maximum number of missing lamps is two;
- 3. The cathode is oriented towards the tape sprocket hole in accordance with ANSI/EIA RS-481 specifications.
- 4. 3,000pcs/Reel.

#### 2018 Series SMD Chip LED Lamps Packaging Specifications



#### Notes:

Reeled products (numbers of products are 3,000pcs) packed in a seal off moisture-proof bag along with a desiccant one by one, ten moisture-proof bag of maximums (total maximum number of products are 30,000pcs) packed in an inside box (about size: 240x 230x 130mm) and four inside boxes of maximums are put in the outside box (about size: 545mm x 260mm x 250mm) Together with buffer material, and it is packed. (Part No., Lot No., quantity should appear on the label on the moisture-proof bag, part No. and quantity should appear on the label on the cardboard box.) The number of the loading steps of outside box (cardboard box) has it to three steps.