Specifications for Approval

Customer Part	No.:	
Inhere Part No.	.: S2018CHMRYGT-005	
Part Name: 201	18 红黄绿双色 LED	
Spec Issue Date	e: 2018-07-18	
Revision No.: A	1	
To Customer:		
We submit herewith the following		val: ■ LED Dimension
■ Sample □ OQC I ■ Electrical Characteristics Cu	•	
■ Soldering recommendation		it Diagram
Prepared by: Lily	Checked by: Tom	Approved by: Wangxiaojun
Date: 2018-07-18	Date: 2018-07-18	Date: 2018-07-18
Customer Opinion		
☐ Approve and no objection		=======================================
•	ason:	=======================================



东莞市银河光电有限公司 DongGuan Inhere Opto CO.,LTD. 地址:东莞市莞城科技园 D 幢 ADD:Guancheng Science & Technology Park, DongGuan TEL: 0769-23320868 FAX: 0769-23320878

E-mail: bill@inhereopto.com Http://www.inhereopto.com

Features

2.0mm x 1.8mm SMD LED, 0.8mm thickness

Low power consumption

Wide view angle

Package: 3000pcs/reel

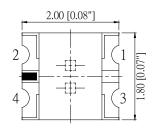
RoHS Compliant

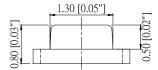
Applications

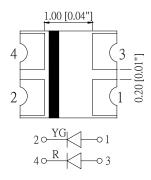
Ideal for back light and indicator

Various colors and lens types available

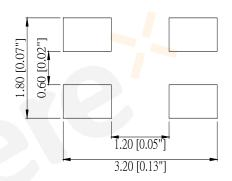
Package outlines







Recommend Pad Layout





Part No.	Emitted color	Dice	Lens color
	Red	AlGaInP	
S2018CHMRYGT-005	Yellow Green	AlGaInP	Water transparent

Notes:

- 1. All dimensions are in millimeters (inches);
- 2. Tolerances are ± 0.1 mm (0.004inch) unless otherwise noted.

Part No.: S2018CHMRYGT-005 Prepared by: Lily Rev.: A Checked by: Tom

Absolute Maximum Ratings (Ta=25℃)

Downwater	Shal	Value		I I mile
Parameter	Symbol	R	YG	Unit
Power dissipation	Pd	72	72	mW
Forward current	If	30		mA
Reverse voltage	Vr	5		V
Operating temperature	Тор	-40 ~+80		$^{\circ}$ C
Storage temperature	Tstg	-40 ~+85		°C
Peak pulsing current (1/8 duty f=1kHz)	Ifp	1	.25	mA

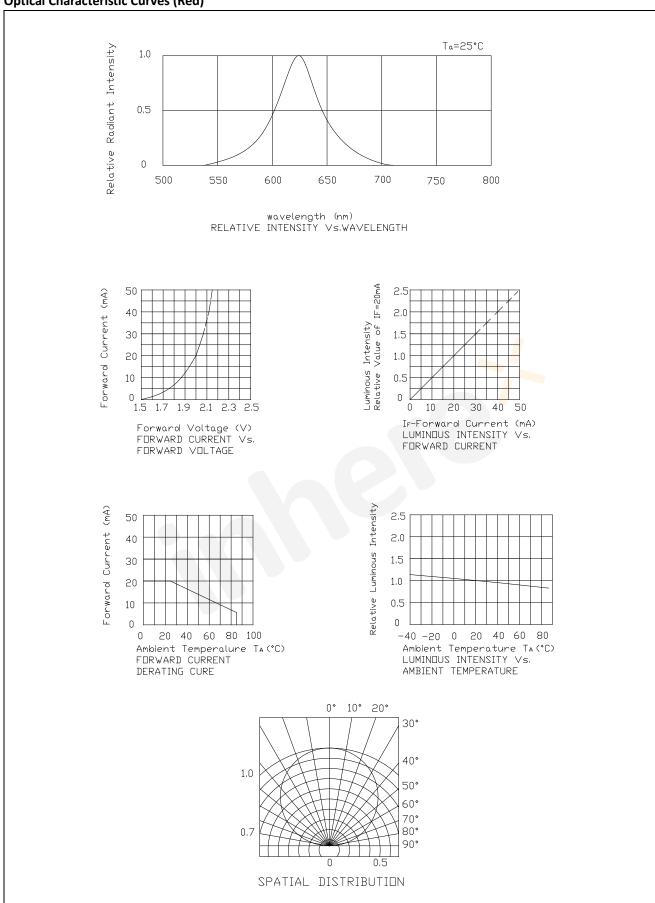
Electro-Optical Characteristics (Ta=25℃)

Parameter	Test	Symbol		Value			Unit	
Parameter	Condition Symbol		JOI	Min	Тур	Max	Oiiit	
Wavelength at peak emission	If=20mA	λр	R		635		nm	
Travelengur de peux emission	11-20111/2	۲	YG		573			
Spectral half bandwidth	Spectral half bandwidth If=20mA	Δλ	R		21		nm	
Spectral Hall ballawidth	II-ZUIIIA	<u></u>	YG		22		11111	
Descinent was also ath	If=20mA	λλd	R	620		630		
Dominant wavelength		II-ZUIIIA	II-ZOIIIA 20	Λu	YG	565		576
Forward voltage	If=20mA Vf	R	1.8		2.4	V		
Totward voitage	II-ZUIIIA	VI	YG	1.8	-	2.4	V	
Luminous intensity	If=20mA	R	63	90		mcd		
Luminous intensity	IT=20MA	lv	YG	25	50		IIICu	
Viewing angle at 50% Iv	If=10mA	2 θ 1	./2		120			
Reverse current	Vr=5V	lr				10		

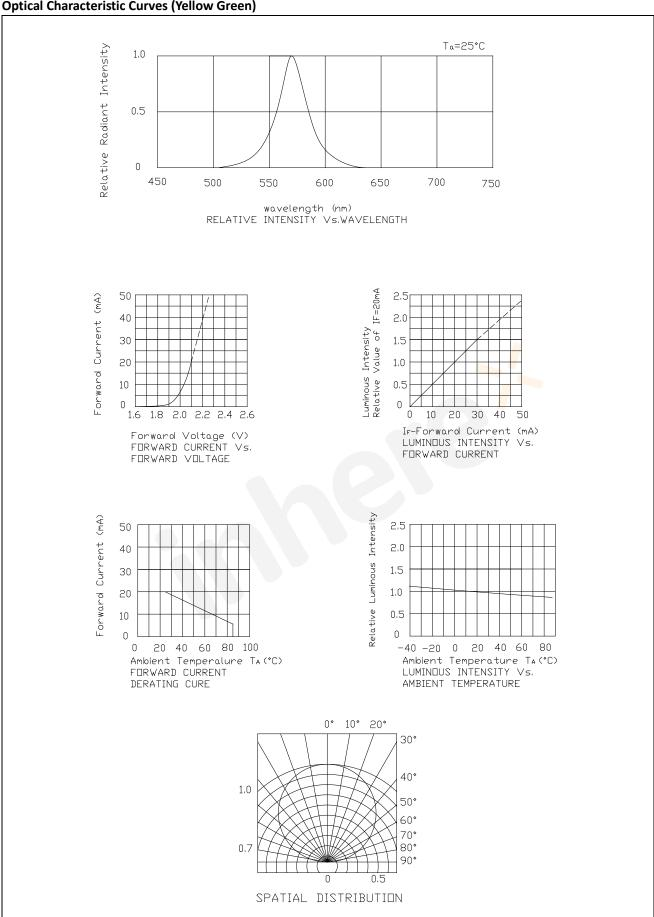
Part No.: S2018CHMRYGT-005 Prepared by: Lily

Rev.: A Checked by: Tom

Optical Characteristic Curves (Red)



Optical Characteristic Curves (Yellow Green)

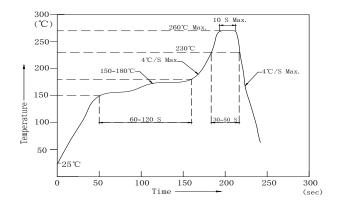


Part No.: S2018CHMRYGT-005 Prepared by: Lily

Rev.: A Checked by: Tom

Reflow Profile

■ Reflow Temp/Time



Notes:

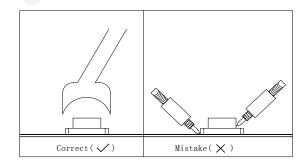
- 1. We recommend the reflow temperature 245 $^{\circ}$ C (±5 $^{\circ}$ C).the maximum soldering temperature should be limited to 260 $^{\circ}$ C.
- 2. Don't cause stress to the epoxy resin while it is exposed to high temperature.
- 3. Number of reflow process shall be 2 times or less.

■Soldering iron

Basic spec is \leq 5sec when 320°C (±20°C). If temperature is higher, time should be shorter (+10°C \rightarrow -1sec). Power dissipation of iron should be smaller than 20W, and temperatures should be controllable .Surface temperature of the device should be under 350°C.

■Rework

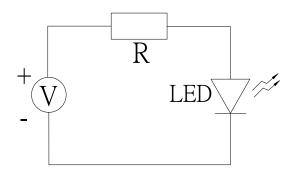
- 1. Customer must finish rework within 5 sec under 340°C.
- 2. The head of iron cannot touch copper foil
- 3. Twin-head type is preferred.



■ Avoid rubbing or scraping the resin by any object, during high temperature, for example reflow solder etc.

Test circuit and handling precautions

■ Test circuit



■ Handling precautions

1. Over-current-proof

Customer must apply resistors for protection; otherwise slight voltage shift will cause big current change (Burn out will happen).

2. Storage

2.1 It is recommended to store the products in the following conditions:

Humidity: 60% R.H. Max.

Temperature: 5°C~30°C

2.2 Shelf life in sealed bag: 12 month at $<5^{\circ}\text{C}^{\sim}30^{\circ}\text{C}$ and <30% R.H. after the package is opened, the products should be used within a week or they should be keeping to stored at \leq 20 R.H. with zip-lock sealed.

3. Baking

It is recommended to baking before soldering when the pack is unsealed after 72hrs. The Conditions are as followings:

 $3.1 60\pm3$ °C x ($12\sim24$ hrs) and <5%RH, taped reel type

3.2 100±3°C x (45min~1hr), bulk type

3.3 130±3°C x (15~30min), bulk type

Test Items and Results of Reliability

lest items and Results of Reliai	1			
Test Item	Test Conditions	Standard Test Method	Note	Number of Test
Reflow Soldering	Ta=260±5 [°] C ,Time=10±2S	JB/T 10845-2008	3times	0/22
Salt Atmosphere	Ta=35±3℃,PH=6.5~7.2	GB/T 2423.17-2008	24hrs	0/22
Temperature Cycling	-40±5°C 30±1min ↑→(25°C/5±1min)↓ 100±5°C 30±1min	GB/T 2423.22-2012	100cycles	0/22
Thermal Shock	Ta=- 40 ± 5 $^{\circ}$ C \sim 100 ± 5 $^{\circ}$ C, 15 ± 1 min dwell	GB/T 2423.22-2012	100cycles	0/22
High Humidity High Temp. Cycling	Ta=30 \pm 5 $^{\circ}$ C \sim 65 \pm 5 $^{\circ}$ C, 90 \pm 5%RH,24hrs/1cycle	GB/T 2423.4-2008	10cycles	0/22
High Humidity High Temp. Storage Life	Ta=85±5°C,ψ(%)=85±5%RH	GB/T 2423.3-2006	1000hrs	0/22
High Temperature Storage Life	Ta=100±5 °C,non-operating	GB/T 2423.2-2008	1000hrs	0/22
Low Temperature Storage Life	Ta=-40±5°C,non-operating	GB/T 2423.1-2008	1000hrs	0/22
Life Test	Ta=26±5℃,@20mA, ψ(%)=25%RH∼55%RH		1000hrs	0/22
High Humidity High Temp. Operating Life	Ta=85±5˚C ,@20mA, ψ(%)=85%RH	GB/T 2423.3-2006	500hrs	0/22
Low Temperature Operating Life	Ta=-20±5℃,@20mA	GB/T 2423.1-2008	1000hrs	0/22

Part No.: S2018CHMRYGT-005 Prepared by: Lily

Rev.: A Checked by: Tom

Forward Voltage Rank Combination (IF=20mA)

Rank		Min. Max.		Unit
Red		1.8	2.4	V
Yellow Green		1.8	2.4	V

Luminous Intensity Rank Combination (IF=20mA)

Rank		Min.	Max.	Unit
	Н	63	80	
	I	80	100	
Red	J	100	125	
	К	125	160	
	L	160		
	D	25	32	mcd
	E	32	40	
Yellow Green	F	40	50	
reliow dreeli	G	50	63	
	Н	63	80	
	I	80		

Dominant wavelength Rank Combination (IF=20mA)

Rar	nk	Min.	Max.	Unit
Red	t	620	625	
Red	u	625	630	
	h	565	568	nm
Yellow Green	i	568	572	
	j	572	576	

Group Name on Label (Example DATA: \Box It \Box Fi 20)

DATA:]lt □Fi 20	Vf(V)	Iv (mcd)	λd (nm)	Test Condition
Red	□ → 1 → t → 20	1.8~2.4	80~100	620~625	JF-20m A
Yellow Green	□ → F → i → 20	1.8~2.4	40~50	568~572	IF=20mA

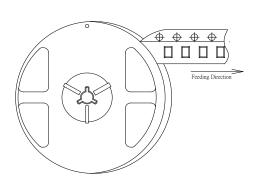
Notes:

- 1. The tolerance of luminous intensity (Iv)is $\pm 15\,\%$.
- 2. The tolerance of dominant wavelength is ± 1 nm.
- 3. This specification is preliminary.
- 4. This specification is a standard specification of our factory, can make in accordance with customer's special requirement.

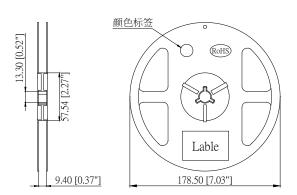
Part No.: S2018CHMRYGT-005 Prepared by: Lily Rev.: A Checked by: Tom

2018 Series SMD Chip LED Lamps Packaging Specifications

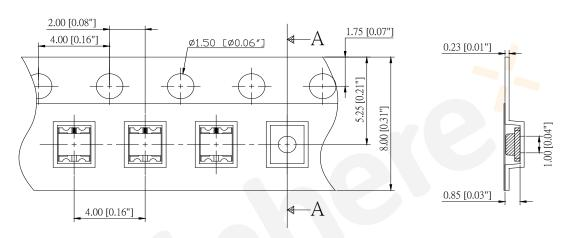
Feeding Direction



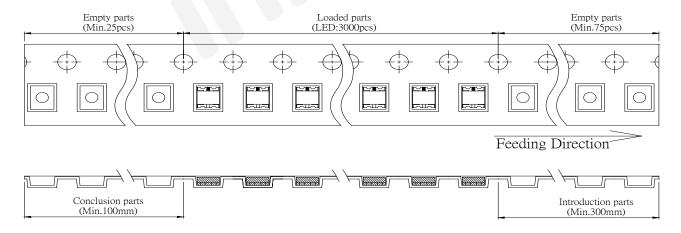
Dimensions of Reel (Unit: mm)



Dimensions of Tape (Unit: mm)



Arrangement of Tape

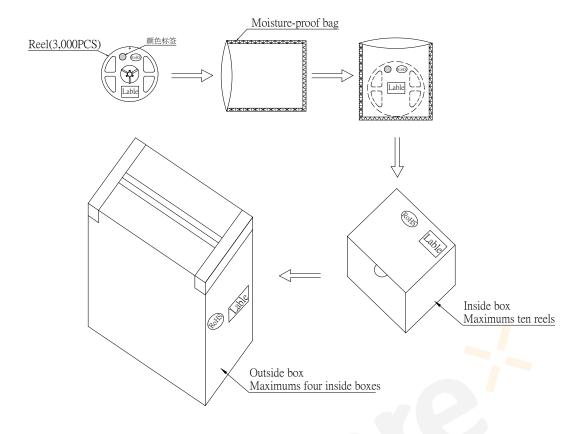


Notes:

- 1. Empty component pockets are sealed with top cover tape;
- 2. The maximum number of missing lamps is two;
- 3. The cathode is oriented towards the tape sprocket hole in accordance with ANSI/EIA RS-481 specifications.
- 4. 3,000pcs/Reel.

Part No.: S2018CHMRYGT-005 Prepared by: Lily Rev.: A Checked by: Tom

2018 Series SMD Chip LED Lamps Packaging Specifications



Notes:

Reeled products (numbers of products are 3,000pcs) packed in a seal off moisture-proof bag along with a desiccant one by one, ten moisture-proof bag of maximums (total maximum number of products are 30,000pcs) packed in an inside box (about size: 240x 230x 130mm) and four inside boxes of maximums are put in the outside box (about size: 545mm x 260mm x 250mm) Together with buffer material, and it is packed. (Part No., Lot No., quantity should appear on the label on the moisture-proof bag, part No. and quantity should appear on the label on the cardboard box.) The number of the loading steps of outside box (cardboard box) has it to three steps.

Part No.: S2018CHMRYGT-005

Prepared by: Lily

Rev.: A Checked by: Tom