Specifications for Approval

Customer Part No.:

In	nhere Part No.: :	S2012CHMRBT-001						
Pa	Part Name: 2012 红蓝双色 LED							
Sp	Spec Issue Date: 2018-07-12							
Re	Revision No.: A							
To Customer:								
We submit herev	with the following	information for your approva	1:					
■ Sample			ED Dimension					
•	naracteristics Curv		Diagram					
■ Soldering re	ecommendation							
Prepared by: Lil	ly	Checked by: Tom	Approved by: Wangxiaojun					
Date: 2018-07-1	12	Date: 2018-07-12	Date: 2018-07-12					
Customer Opin								
Approve and		on:						
☐ keject with ti	he following reaso	וונ.						



东莞市银河光电有限公司 DongGuan Inhere Opto CO.,LTD. 地址:东莞市莞城科技园 D 幢 ADD:Guancheng Science & Technology Park, DongGuan TEL: 0769-23320868 FAX: 0769-23320878

E-mail: bill@inhereopto.com Http://www.inhereopto.com

Features

2.0mm x 1.25mm SMD LED, 0.8mm thickness

Low power consumption

Wide view angle

Package: 3000pcs/reel

RoHS Compliant

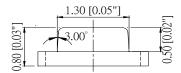
Applications

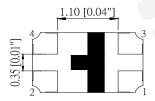
Ideal for back light and indicator

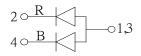
Various colors and lens types available

Package outlines

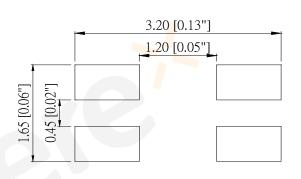
2.00 [0.08"]







Recommend Pad Layout





Part No.	Emitted color	Dice	Lens color
	Red	AlGaInP	
S2012CHMRBT-001	Blue	InGaN/GaN	Water transparent

Notes:

- 1. All dimensions are in millimeters (inches);
- 2. Tolerances are ± 0.1 mm (0.004inch) unless otherwise noted.

Part No.: S2012CHMRBT-001 Prepared by: Lily Rev.: A Checked by: Tom

Absolute Maximum Ratings (Ta=25°C)

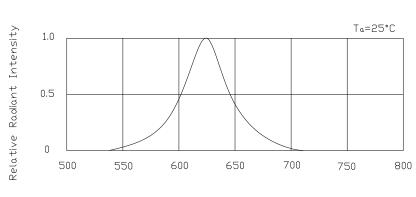
		Value		
Parameter	Symbol	R	В	Unit
Power dissipation	Pd	72	111	mW
Forward current	If	30		mA
Reverse voltage	Vr	5		V
Operating temperature	Тор	-40 ~+80		$^{\circ}$ C
Storage temperature	Tstg	-40 ~ +85		$^{\circ}$
Peak pulsing current (1/8 duty f=1kHz)	Ifp	1	25	mA

Electro-Optical Characteristics (Ta=25°C)

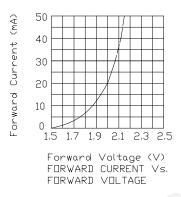
Downwater	Test Condition Sym		hal	Value			I I i a
Parameter			Syllibol		Тур	Max	Unit
Wavelength at peak emission	If=20mA	λр	R		630		nm
			В		465		
Spectral half bandwidth	If=20mA	Δλ	R		20		nm
			В		25		
Dominant wavelength	If=20mA	λd	R	620		630	nm
_			В	465		475	
Forward voltage	If=20mA	Vf	R	1.8		2.4	V
_			В	2.8		3.7	
Luminous intensity	If=20mA	lv	R	100	180		mcd
,			В	100	160		
Viewing angle at 50% lv	If=10mA	2 ^{ft} 1/2			120		Deg
Reverse current	verse current Vr=5V					10	μА

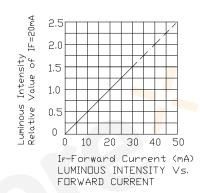
Part No.: S2012CHMRBT-001 Prepared by: Lily Rev.: A Checked by: Tom

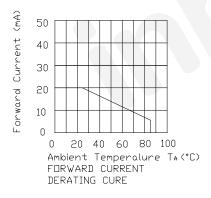
Optical Characteristic Curves (Red)

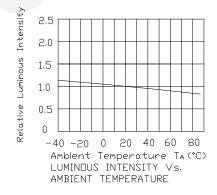


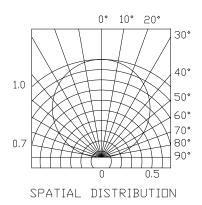
wavelength (nm)
RELATIVE INTENSITY Vs.WAVELENGTH









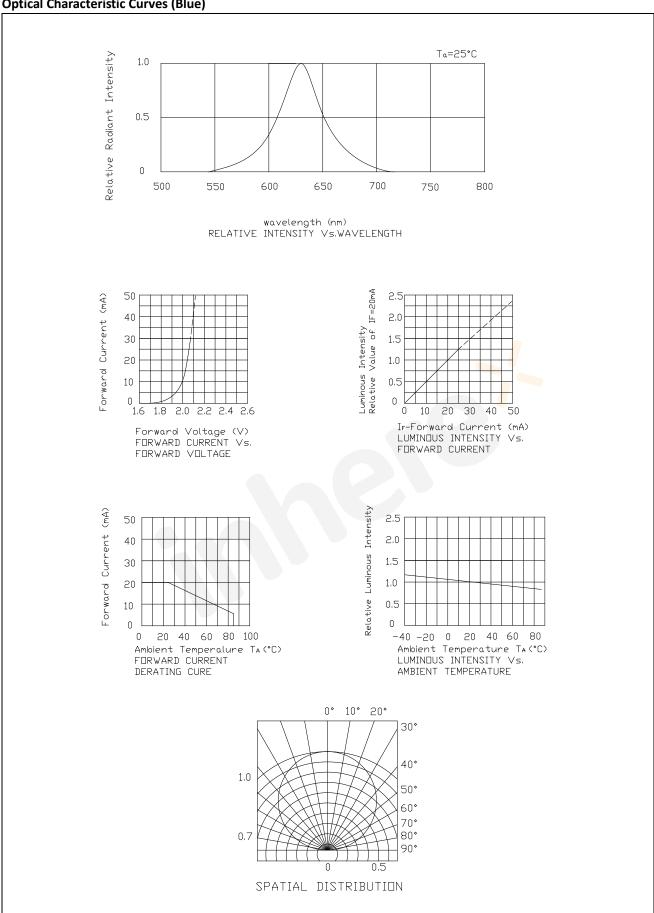


Part No.: S2012CHMRBT-001

Prepared by: Lily

Rev.: A Checked by: Tom

Optical Characteristic Curves (Blue)

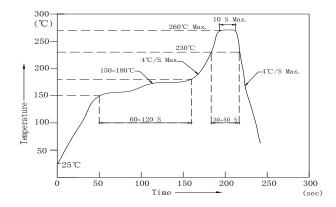


Part No.: S2012CHMRBT-001 Prepared by: Lily

Rev.: A Checked by: Tom

Reflow Profile

■ Reflow Temp/Time



Notes:

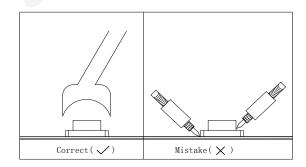
- 1. We recommend the reflow temperature 245 $^{\circ}$ C (±5 $^{\circ}$ C).the maximum soldering temperature should be limited to 260 $^{\circ}$ C.
- 2. Don't cause stress to the epoxy resin while it is exposed to high temperature.
- 3. Number of reflow process shall be 2 times or less.

■Soldering iron

Basic spec is \leq 5sec when 320°C (±20°C). If temperature is higher, time should be shorter (+10°C \rightarrow -1sec). Power dissipation of iron should be smaller than 20W, and temperatures should be controllable .Surface temperature of the device should be under 350°C.

■Rework

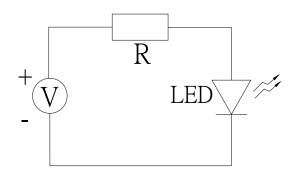
- 1. Customer must finish rework within 5 sec under 340°C.
- 2. The head of iron cannot touch copper foil
- 3. Twin-head type is preferred.



■ Avoid rubbing or scraping the resin by any object, during high temperature, for example reflow solder etc.

Test circuit and handling precautions

■ Test circuit



■ Handling precautions

1. Over-current-proof

Customer must apply resistors for protection; otherwise slight voltage shift will cause big current change (Burn out will happen).

2. Storage

2.1 It is recommended to store the products in the following conditions:

Humidity: 60% R.H. Max.

Temperature: 5°C~30°C

2.2 Shelf life in sealed bag: 12 month at $<5^{\circ}\text{C}^{\sim}30^{\circ}\text{C}$ and <30% R.H. after the package is opened, the products should be used within a week or they should be keeping to stored at \leq 20 R.H. with zip-lock sealed.

3. Baking

It is recommended to baking before soldering when the pack is unsealed after 72hrs. The Conditions are as followings:

- $3.1 60\pm3$ °C x ($12\sim24$ hrs) and <5%RH, taped reel type
- 3.2 100±3°C x (45min~1hr), bulk type
- 3.3 130±3°C x (15~30min), bulk type

Test Items and Results of Reliability

Test Item	Test Conditions	Standard Test Method	Note	Number of Test
Reflow Soldering	Ta=260±5 ℃ ,Time=10±2S	JB/T 10845-2008	3times	0/22
Salt Atmosphere	Ta=35±3℃,PH=6.5~7.2	GB/T 2423.17-2008	24hrs	0/22
Temperature Cycling	-40±5°C 30±1min ↑→(25°C/5±1min)↓ 100±5°C 30±1min	GB/T 2423.22-2012	100cycles	0/22
Thermal Shock	Ta=- 40 ± 5 $^{\circ}$ C \sim 100 ±5 $^{\circ}$ C, 15 \pm 1min dwell	GB/T 2423.22-2012	100cycles	0/22
High Humidity High Temp. Cycling	Ta=30 \pm 5 $^{\circ}$ C \sim 65 \pm 5 $^{\circ}$ C, 90 \pm 5%RH,24hrs/1cycle	GB/T 2423.4-2008	10cycles	0/22
High Humidity High Temp. Storage Life	Ta=85±5℃,ψ(%)=85±5%RH	GB/T 2423.3-2006	1000hrs	0/22
High Temperature Storage Life	Ta=100±5 °C ,non-operating	GB/T 2423.2-2008	1000hrs	0/22
Low Temperature Storage Life	Ta=-40±5℃,non-operating	GB/T 2423.1-2008	1000hrs	0/22
Life Test	Ta=26±5˚C ,@20mA, ψ(%)=25%RH~55%RH		1000hrs	0/22
High Humidity High Temp. Operating Life	Ta=85±5˚C ,@20mA, ψ(%)=85%RH	GB/T 2423.3-2006	500hrs	0/22
Low Temperature Operating Life	Ta=-20±5℃,@20mA	GB/T 2423.1-2008	1000hrs	0/22

Part No.: S2012CHMRBT-001 Prepared by: Lily

Rev.: A Checked by: Tom

Forward Voltage Rank Combination (IF=20mA)

Rank		Min.	Max.	Unit
Red		1.8	2.4	
	f	2.8	3.1	
Blue	g	3.1	3.4	V
	h	3.4	3.7	

Luminous Intensity Rank Combination (IF=20mA)

R	ank	Min.	Max.	Unit
	J	100	125	
	K	125	160	
Dod	L	160	200	
Red	М	200	250	
N	N	250	320	
	0	320		mcd
	J	100	125	
	K	125	160	
Blue	L	160	200	
	М	200	250	
	N	250		

Dominant wavelength Rank Combination (IF=20mA)

	Rank	Min.	Max.	Unit
Red	t	620	625	
Reu	u	625	630	
	G	465	467.5	
Blue	Н	467.5	470	nm
blue	I	470	472.5	
	J	472.5	475	

Group Name on Label (Example DATA: ☐Lt gKH 20)

DATA: □Lt gKH 20		Vf(V)	lv (mcd)	λd (nm)	Test Condition
Red	□→L→t→20	1.8~2.4	160~200	620~625	IF-20m A
Blue	g→K→H→20	3.1~3.4	125~160	467.5~470	IF=20mA

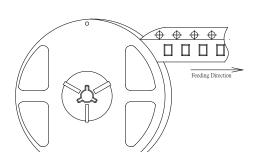
Notes:

- 1. The tolerance of luminous intensity (Iv) is $\pm 15\,\%$.
- 2. The tolerance of dominant wavelength is ±1nm.
- 3. This specification is preliminary.
- 4. This specification is a standard specification of our factory, can make in accordance with customer's special requirement.

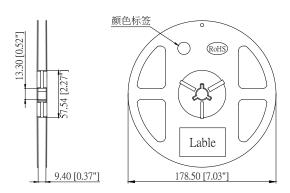
Part No.: S2012CHMRBT-001 Prepared by: Lily Rev.: A Checked by: Tom

2012 Series SMD Chip LED Lamps Packaging Specifications

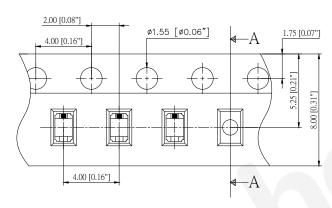
Feeding Direction

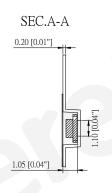


Dimensions of Reel (Unit: mm)

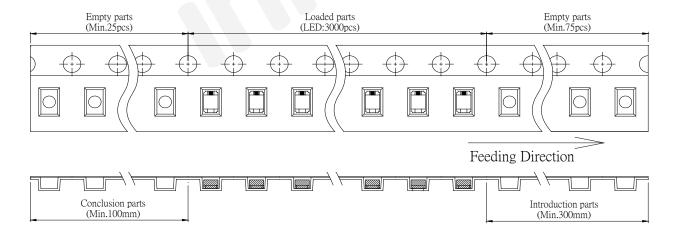


• Dimensions of Tape (Unit: mm)





Arrangement of Tape



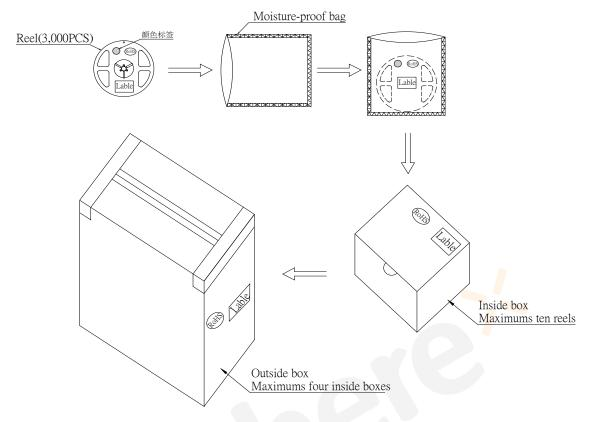
Notes:

- 1. Empty component pockets are sealed with top cover tape;
- 2. The maximum number of missing lamps is two;
- 3. The cathode is oriented towards the tape sprocket hole in accordance with ANSI/EIA RS-481 specifications.
- 4. 3,000pcs/Reel.

Part No.: S2012CHMRBT-001 Prepared by: Lily Rev.: A Checked by: Tom

2012 Series SMD Chip LED Lamps Packaging Specifications

Packaging specifications



Notes:

Reeled products (numbers of products are 3,000pcs) packed in a seal off moisture-proof bag along with a desiccant one by one, ten moisture-proof bag of maximums (total maximum number of products are 30,000pcs) packed in an inside box (about size: 240x 230x 130mm) and four inside boxes of maximums are put in the outside box (about size: 545mm x 260mm x 250mm) Together with buffer material, and it is packed. (Part No., Lot No., quantity should appear on the label on the moisture-proof bag, part No. And quantity should appear on the label on the cardboard box.) The number of the loading steps of outside box (cardboard box) has it to three steps.

Part No.: S2012CHMRBT-001

Prepared by: Lily

Rev.: A Checked by: Tom