# **Specifications for Approval**

Customer Part No.:

Inhere Part No.: R3528LDAMT-001

Part Name: 3528 橙光 LED

Spec Issue Date: 2018-07-23

**Revision No.: A** 

Ve submit herewith t	he following information for you	r approval:
Sample	OQC Inspection Record	LED Dimension
Electrical Charact	eristics Curve	al Circuit Diagram
■ Soldering recomr	nendation	
Prepared by: Lily	Checked by: Tom	Approved by: Wangxiaojun
Date: 2018-07-23	Date: 2018-07-23	Date: 2018-07-23

\_\_\_\_\_

Reject with the following reason:



东莞市银河光电有限公司 DongGuan Inhere Opto CO.,LTD. 地址:东莞市莞城科技园D幢 ADD:Guancheng Science & Technology Park, DongGuan TEL: 0769-23320868 FAX: 0769-23320878 E-mail: bill@inhereopto.com Http://www.inhereopto.com

#### Features

3.5mm x 2.8mm SMD LED, 3.55mm thickness

Low power consumption

Wide view angle

Package: 2000pcs/reel

**RoHS** Compliant

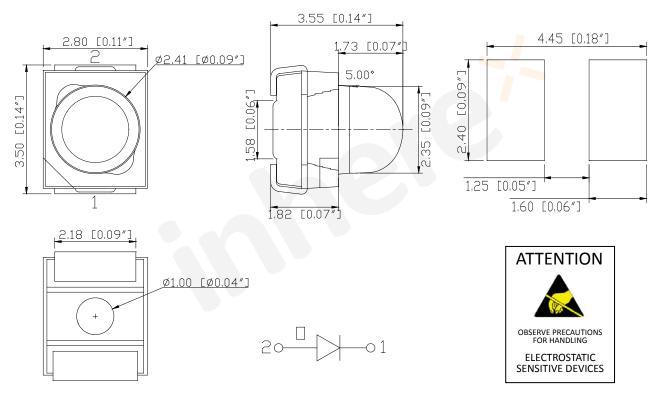
#### Applications

Ideal for back light and indicator

Various colors and lens types available

#### Package outlines

#### **Recommend Pad Layout**



Part No.	Emitted color	Dice	Resin	Lens color
R3528LDAMT-001	Orange	AlGaInP	Ероху	Water transparent

Notes:

- 1. All dimensions are in millimeters (inches);
- 2. Tolerances are  $\pm$ 0.2mm (0.008inch) unless otherwise noted.

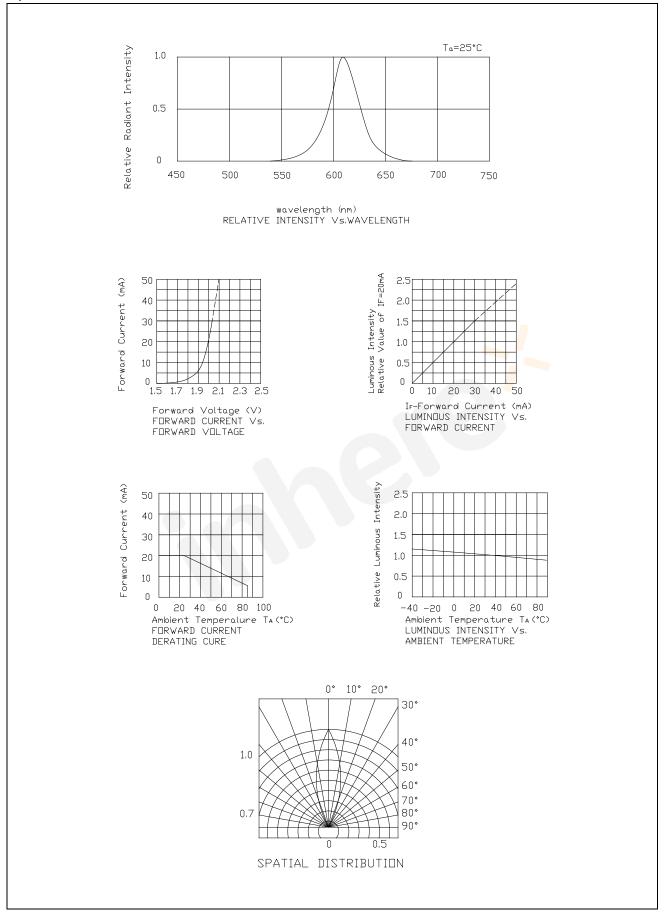
# Absolute Maximum Ratings (TA=25 °C)

Parameter	Symbol	Value	Unit
Forward current	lf	30	mA
Reverse voltage	Vr	5	V
Power dissipation	Pd	72	mW
Operating temperature	Тор	-40 ~+80	°C
Storage temperature	Tstg	-40 ~+85	°C
Peak pulsing current (1/8 duty f=1kHz)	lfp	125	mA

# Electro-Optical Characteristics (TA=25 °C)

	Test Condition	Symbol	Value			
Parameter			Min	Тур	Max	Unit
Wavelength at peak emission	lf=20mA	λρ		607		nm
Spectral half bandwidth	lf=20mA	$\bigtriangleup \lambda$		17		nm
Dominant wavelength	lf=20mA	λd	600		610	nm
Forward voltage	lf=20mA	Vf	1.8		2.4	V
Luminous intensity	lf=20mA	lv	1000	1550		mcd
Viewing angle at 50% Iv	lf=10mA	2 <sup>θ</sup> 1/2		25		Deg
Reverse current	Vr=5V	lr			10	μΑ

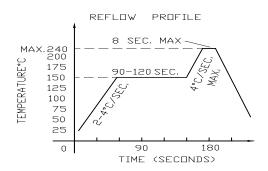
#### **Optical characteristic curves**



Part No.: R3528LDAMT-001 Prepared by: Lily Rev.: A Checked by: Tom Date: 2018-07-23 Approved by: Wangxiaojun

#### **Reflow Profile**

■ Reflow Temp/Time



## Notes:

- 1. We recommend the reflow temperature 240  $^\circ C$  (±5  $^\circ C$ ).the maximum soldering temperature should be limited to 260  $^\circ C$ .
- 2. Don't cause stress to the epoxy resin while it is exposed to high temperature.
- 3. Number of reflow process shall be 2 times or less.

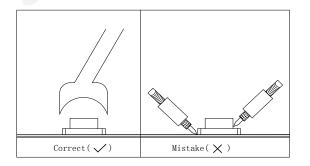
#### ■Soldering iron

Basic spec is ≤ 5sec when 320°C (±20°C). If temperature is higher, time should be shorter (+10°C $\rightarrow$  -1sec).

Power dissipation of iron should be smaller than 20W, and temperatures should be controllable .Surface temperature of the device should be under 350°C.

#### Rework

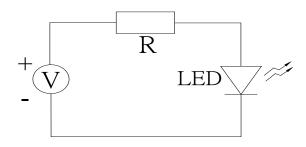
- 1. Customer must finish rework within 5 sec under 340°C.
- 2. The head of iron cannot touch copper foil
- 3. Twin-head type is preferred.



Avoid rubbing or scraping the resin by any object, during high temperature, for example reflow solder etc.

#### Test circuit and handling precautions

Test circuit



- Handling precautions
- 1. Over-current-proof

Customer must apply resistors for protection; otherwise slight voltage shift will cause big current change

(Burn out will happen).

- 2. Shelf life in sealed bag: 12 month at 5  $^\circ C^{~30} ^\circ C~$  and  $~<\!60\%$  R.H;
- 3. After the package is opened:
- 3.1. It is recommended to baking before the first use: Baking condition:
- a.  $60\pm3^{\circ}C$  x (36~48hrs) and <5%RH, taped reel type;
- b. 110±3°C x (8~16hr), bulk type;
- 3.2 The products should be used within a week:
- a. It is recommended to baking before soldering when the pack is unsealed after 72hrs;
- b. Baking condition as 3.1 baking condition.

## Test Items and Results of Reliability

Test Item	Test Conditions	Standard Test Method	Note	Number of Test
Reflow Soldering	Ta=260±5 ℃,Time=10±2S	JB/T 10845-2008	3times	0/22
Salt Atmosphere	Ta=35±3℃,PH=6.5~7.2	GB/T 2423.17-2008	24hrs	0/22
Temperature Cycling	-40±5℃ 30±1min 个→(25℃/5±1min)↓ 100±5℃ 30±1min	GB/T 2423.22-2012	100cycles	0/22
Thermal Shock	Ta=-40±5℃ $\sim$ 100±5℃, 15±1min dwell	GB/T 2423.22-2012	100cycles	0/22
High Humidity High Temp. Cycling	Ta=30±5℃~65±5℃, 90±5%RH,24hrs/1cycle	GB/T 2423.4-2008	10cycles	0/22
High Humidity High Temp. Storage Life	Ta=85±5℃,ψ(%)=85±5%RH	GB/T 2423.3-2006	1000hrs	0/22
High Temperature Storage Life	Ta=100±5℃,non-operating	GB/T 2423.2-2008	1000hrs	0/22
Low Temperature Storage Life	Ta=-40±5℃,non-operating	GB/T 2423.1-2008	1000hrs	0/22
Life Test	Ta=26±5℃,@20mA, ψ(%)=25%RH~55%RH	-	1000hrs	0/22
High Humidity High Temp. Operating Life	Ta=85±5℃,@20mA, ψ(%)=85%RH	GB/T 2423.3-2006	500hrs	0/22
Low Temperature Operating Life	Ta=-20±5℃,@20mA	GB/T 2423.1-2008	1000hrs	0/22

#### Forward Voltage Rank Combination (IF=20mA)

Rank	Min.	Max.	Unit
7	1.8	1.9	
8	1.9	2.0	
9	2.0	2.1	
A	2.1	2.2	V
В	2.2	2.3	
С	2.3	2.4	

## Luminous Intensity Rank Combination (IF=20mA)

Rank	Min.	Max.	Unit
Т	1000	1250	
U	1250	1600	
V	1600	2000	mcd
W	2000	2500	
х	2500		
Dominant wavelength Rank	Combination (IF=20mA)		

# Dominant wavelength Rank Combination (IF=20mA)

Rank	Min.	Max.	Unit
Oa	600	602	
Ob	602	604	
Oc	604	606	nm
Od	606	608	
Oe	608	610	

## Group Name on Label (Example DATA: 9 U Ob 20)

DATA: 9 U Ob 20	Vf(V)	lv (mcd)	λd (nm)	Test Condition
9→U→Ob→20	2.0~2.1	1250~1600	602~604	IF=20mA

## Notes:

1.The tolerance of luminous intensity (Iv )is  $\pm 15~\%$  .

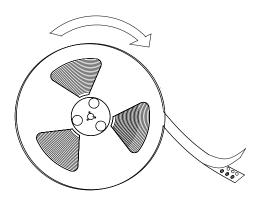
2. The tolerance of dominant wavelength is ±1nm.

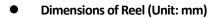
3. This specification is preliminary.

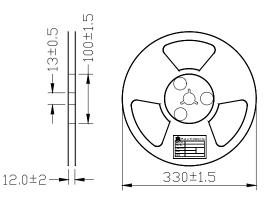
4. This specification is a standard specification of our factory, can make in accordance with customer's special requirement.

#### 3528+Lens Series SMD Top LED Lamps Packaging Specifications

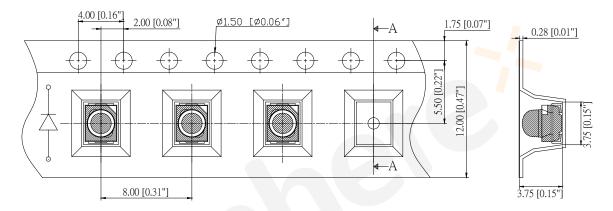
Feeding Direction



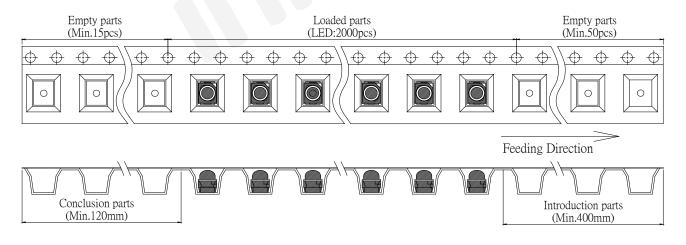




## • Dimensions of Tape (Unit: mm)



# Arrangement of Tape

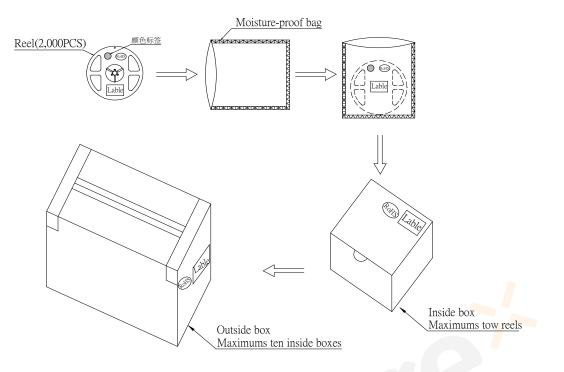


#### Notes:

- 1. Empty component pockets are sealed with top cover tape;
- 2. The maximum number of missing lamps is two;
- 3. The cathode is oriented towards the tape sprocket hole;
- 4. 2,000pcs/Reel

#### 3528+Lens Series SMD Chip LED Lamps Packaging Specifications

#### • Packaging specifications



#### Notes:

Reeled products (numbers of products are 2000pcs) packed in a seal off moisture-proof bag along with a desiccant one by one, tow moisture-proof bag of maximums (total maximum number of products are 2000pcs) packed in an inside box (about size 380mm x about 380mm x about 52mm)) and ten inside boxes of maximums are put in the outside box (about size: 398mm x 398mm x 541mm) Together with buffer material, and it is packed. (Part No., Lot No., quantity should appear on the label on the moisture-proof bag, part No. and quantity should appear on the label on the cardboard box.) The number of the loading steps of outside box (cardboard box) has it to three steps.