Specifications for Approval

	Customer Part N	No.:	
	Inhere Part No.:	S2835CPUET-020	
	Part Name: 283	5 红光 LED	
	Spec Issue Date	: 2018-03-19	
	Revision No.: A		
	==========		
	erewith the followin	g information for your approv	
■ Sample		•	LED Dimension
	l Characteristics Cui	rve Internal Circuit	t Diagram
■ Soldering	g recommendation		
Prepared by Date: 2018-0		Checked by: Tom Date: 2018-03-19	Approved by: Wangxiaojun Date: 2018-03-19
	pinion and no objection th the following reas	son:	



东莞市银河光电有限公司 DongGuan Inhere Opto CO.,LTD. 地址:东莞市莞城科技园 D 幢 ADD:Guancheng Science & Technology

ADD:Guancheng Science & Technology Park, DongGuan TEL: 0769-23320868 FAX: 0769-23320878

E-mail: bill@inhereopto.com

Http://www.inhereopto.com

Features

2.8mm x 3.5mm LED, 0.70mm thickness

Low power consumption

Wide view angle

Package: 4000pcs/reel

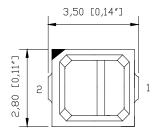
RoHS Compliant

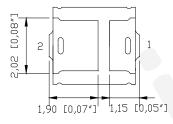
Applications

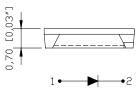
Ideal for back light and indicator

Various colors and lens types available

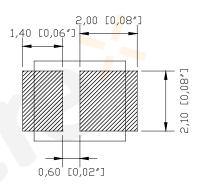
Package outlines







Recommend Pad Layout





Part No. Emitted color		Dice	Lens color
S2835CPUET-020	Red	AlGaInP	Water transparent

Notes:

All dimensions are in millimeters (inches);

Tolerances are ± 0.1 mm (0.004inch) unless otherwise noted.

Part No.: S2835CPUET-020 Prepared by: Lily Rev.: A Checked by: Tom

Absolute Maximum Ratings (Ta=25°C)

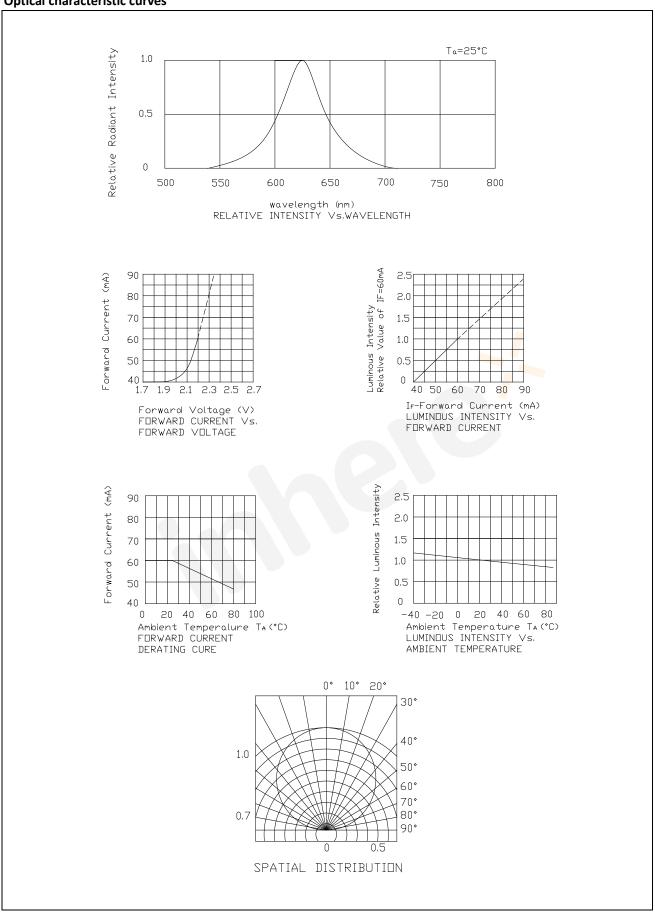
Parameter	Symbol	Value	Unit
Forward current	If	30	mA
Reverse voltage	Vr	5	V
Power dissipation	Pd	72	mW
Operating temperature	Тор	-40 ~ +80	°C
Storage temperature	Tstg	-40 ~ +85	°C
Peak pulsing current (1/8 duty f=1kHz)	lfp	125	mA

Electro-Optical Characteristics (Ta=25°C)

	Test Condition	Symbol	Value			
Parameter			Min	Тур	Max	Unit
Wavelength at peak emission	If=20mA	λр		630	1	nm
Spectral half bandwidth	If=20mA	Δλ		20		nm
Dominant wavelength	If=20mA	λd	620		630	nm
Forward voltage	If=20mA	Vf	1.8		2.4	V
Flux intensity	If=20mA	lv	630	930		mcd
Viewing angle at 50% Iv	If=10mA	201/2		120		Deg
Reverse current	Vr=5V	Ir			10	μΑ

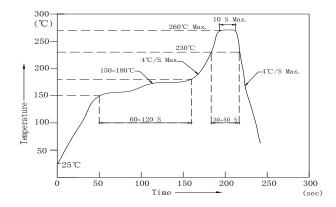
Part No.: S2835CPUET-020 Prepared by: Lily Rev.: A Checked by: Tom

Optical characteristic curves



Reflow Profile

■ Reflow Temp/Time



Notes:

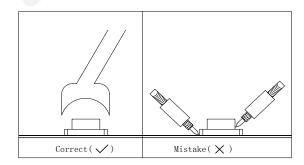
- 1. We recommend the reflow temperature 245 $^{\circ}$ C (±5 $^{\circ}$ C). The maximum soldering temperature should be limited to 260 $^{\circ}$ C.
- 2. Don't cause stress to the epoxy resin while it is exposed to high temperature.
- 3. Number of reflow process shall be 2 times or less.

■Soldering iron

Basic spec is \leq 5sec when 320°C (±20°C). If temperature is higher, time should be shorter (+10°C \rightarrow -1sec). Power dissipation of iron should be smaller than 20W, and temperatures should be controllable .Surface temperature of the device should be under 350°C.

■Rework

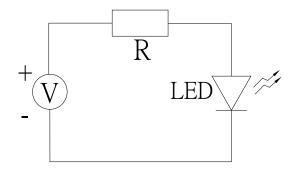
- 1. Customer must finish rework within 5 sec under 340°C.
- 2. The head of iron cannot touch copper foil
- 3. Twin-head type is preferred.



■ Avoid rubbing or scraping the resin by any object, during high temperature, for example reflow solder etc.

Test circuit and handling precautions

■ Test circuit



- Handling precautions
- 1. Over-current-proof

Customer must apply resistors for protection; otherwise slight voltage shift will cause big current change (Burn out will happen).

- 2. Storage
- 2.1 It is recommended to store the products in the following conditions:

Humidity: 60% R.H. Max.

Temperature: 5°C~30°C

- 2.2 Shelf life in sealed bag: 12 month at $<5^{\circ}\text{C}^{\sim}30^{\circ}\text{C}$ and <30% R.H. after the package is opened, the products should be used within 24hrs or they should be keeping to stored at \leq 20 R.H. with zip-lock sealed.
- 3. Baking

It is recommended to baking before soldering. The Conditions is: $60\pm5^{\circ}\text{C}/24\text{hrs}$

Test Items and Results of Reliability

rest items and Results of Relia			I	
Test Item	Test Conditions	Standard Test Method	Note	Number of Test
Reflow Soldering	Reflow Soldering Ta=260±5 °C, Time=10±2S		3times	0/22
Salt Atmosphere	Ta=35±3℃,PH=6.5~7.2	GB/T 2423.17-2008	24hrs	0/22
Temperature Cycling	-40±5°C 30±1min ↑→(25°C/5±1min)↓ 100±5°C 30±1min	GB/T 2423.22-2012	100cycles	0/22
Thermal Shock	Ta=- 40 ± 5 $^{\circ}$ C \sim 100 ± 5 $^{\circ}$ C, 15 ± 1 min dwell	GB/T 2423.22-2012	100cycles	0/22
High Humidity High Temp. Cycling	Ta=30 \pm 5 $^{\circ}$ C \sim 65 \pm 5 $^{\circ}$ C, 90 \pm 5%RH,24hrs/1cycle	GB/T 2423.4-2008	10cycles	0/22
High Humidity High Temp. Storage Life	Ta=85±5℃,ψ(%)=85±5%RH	GB/T 2423.3-2006	1000hrs	0/22
High Temperature Storage Life	Ta=100±5℃,non-operating	GB/T 2423.2-2008	1000hrs	0/22
Low Temperature Storage Life	Ta=-40±5℃,non-operating	GB/T 2423.1-2008	1000hrs	0/22
Life Test	Ta=26±5˚C ,@20mA, ψ(%)=25%RH~55%RH		1000hrs	0/22
High Humidity High Temp. Operating Life	Ta=85±5˚C ,@20mA, ψ(%)=85%RH	GB/T 2423.3-2006	500hrs	0/22
Low Temperature Operating Life	Ta=-20±5℃,@20mA	GB/T 2423.1-2008	1000hrs	0/22

Part No.: S2835CPUET-020 Prepared by: Lily

Rev.: A Checked by: Tom

Forward Voltage Rank Combination (IF=20mA)

Rank	Min.	Max.	Unit
12	1.8	2.0	
14	2.0	2.2	V
16	2.2	2.4	

Luminous Intensity Rank Combination (IF=20mA)

Rank	Min.	Max.	Unit
R	630	800	
S	800	1000	
Т	1000	1250	mcd
U	1250		

Dominant wavelength Rank Combination (IF=20mA)

Rank	Min.	Max.	Unit
t	620	625	
u	625	630	nm

Group Name on Label (Example DATA: 14 S t 20)

DATA: 14 S t 20	Vf(V)	lv (mcd)	λd (nm)	Test Condition
14 → S→t→20	2.0~2.2	800~1000	620~625	IF=20mA

Notes:

- 1.The tolerance of luminous intensity (Iv)is $\pm 15\,\%$.
- 2. The tolerance of dominant wavelength is ±1nm.
- 3. This specification is preliminary.
- 4. This specification is a standard specification of our factory, can make in accordance with customer's special requirement.

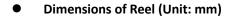
Part No.: S2835CPUET-020

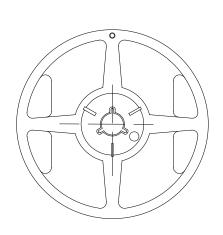
Prepared by: Lily

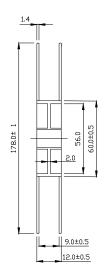
Rev.: A Checked by: Tom

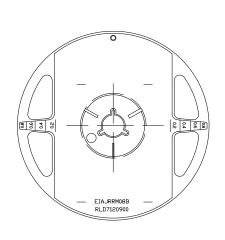
2835 Series SMD Top LED Lamps Packaging Specifications

Feeding Direction

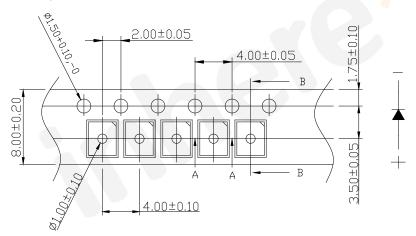








Dimensions of Tape (Unit: mm)



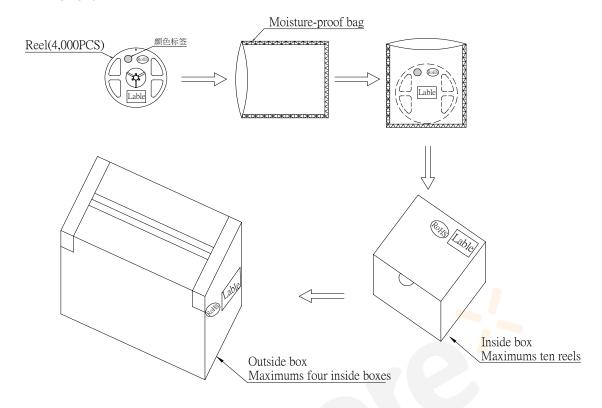
Notes:

- 1. Empty component pockets are sealed with top cover tape;
- 2. The maximum number of missing lamps is two;
- 3. The cathode is oriented towards the tape sprocket hole in accordance with ANSI/EIA RS-481 specifications.
- 4. 4,000pcs/Reel.

Part No.: S2835CPUET-020 Prepared by: Lily Rev.: A Checked by: Tom

2835 Series SMD Top LED Lamps Packaging Specifications

Packaging specifications



Notes:

Reeled products (numbers of products are 4,000pcs) packed in a seal off moisture-proof bag along with a desiccant one by one, ten moisture-proof bag of maximums (total maximum number of products are 40,000pcs) packed in an inside box (about size: 240x 230x 130mm) and four inside boxes of maximums are put in the outside box (about size: 545mm x 260mm x 250mm) Together with buffer material, and it is packed. (Part No., Lot No., quantity should appear on the label on the moisture-proof bag, part No. And quantity should appear on the label on the cardboard box.) The number of the loading steps of outside box (cardboard box) has it to three steps.

Part No.: S2835CPUET-020

Prepared by: Lily

Rev.: A Checked by: Tom