# **Specifications for Approval**

Customer Part No.:

Inhere Part No.: S3020MPPT-001

Part Name: 3020 紫光 LED

Spec Issue Date: 2018-08-07

**Revision No.: A** 

We submit herew	ith the following i	nformation for your ap	proval:	
Sample	🗆 OQC Insp	ection Record	LED Dim	ension
Electrical Cha	aracteristics Curve	∎ Internal C	ircuit Diagram	
Soldering red	commendation			
Dropprod by Lib		Chacked by Tom	A	proved by Mangyiacium
Prepared by: Lily		Checked by: Tom		proved by: Wangxiaojur
Date: 2018-08-0	7	Date: 2018-08-07	Da	ite: 2018-08-07

\_\_\_\_\_

**inhere** <sub>ight for your mind</sub> 银河光电

Approve and no objection

Reject with the following reason:

东莞市银河光电有限公司 DongGuan Inhere Opto CO.,LTD. 地址:东莞市莞城科技园D幢 ADD:Guancheng Science & Technology Park, DongGuan TEL: 0769-23320868 FAX: 0769-23320878 E-mail: bill@inhereopto.com Http://www.inhereopto.com

#### Features

3.0mm x 2.0mm LED, 1.3mm thickness

Low power consumption

Wide view angle

Package: 3000pcs/reel

**RoHS** Compliant

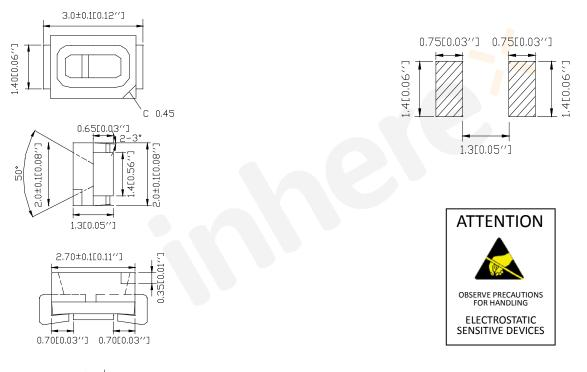
## Applications

Ideal for back light and indicator

Various colors and lens types available

#### Package outlines

# **Recommend Pad Layout**



Part No. Emitted color		Dice	Lens color	
S3020MPPT-001	Purple	InGaN/GaN	Water Transparent	

Notes:

 $+ \circ$ 

All dimensions are in millimeters (inches);

0

Tolerances are  $\pm 0.1$ mm (0.004inch) unless otherwise noted.

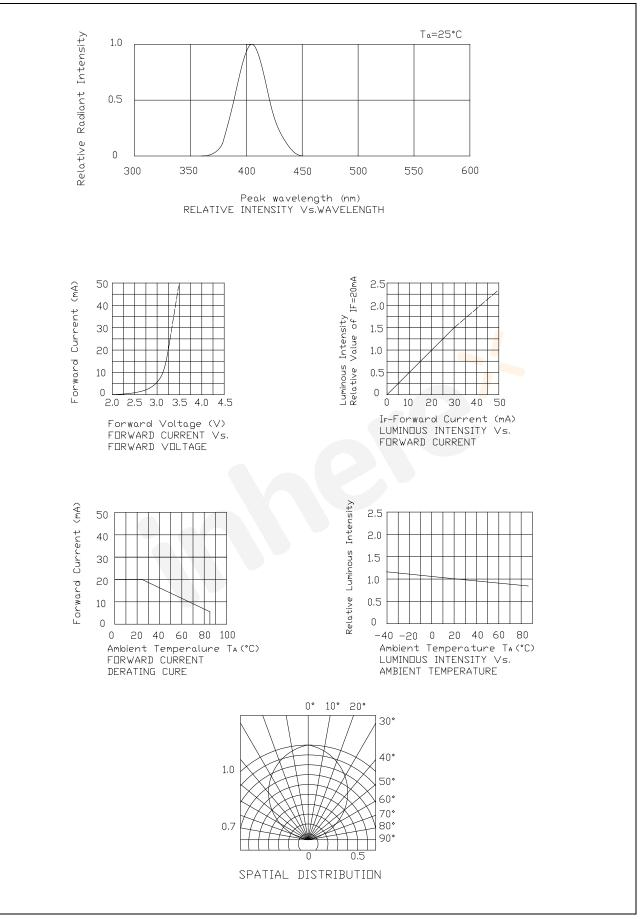
# Absolute Maximum Ratings (Ta=25°C)

Parameter	Symbol	Value	Unit
Forward current	If	30	mA
Reverse voltage	Vr	5	V
Power dissipation	Pd	108	mW
Operating temperature	Тор	-40 ~+80	°C
Storage temperature	Tstg	-40 ~+85	٦°
Peak pulsing current (1/8 duty f=1kHz)	lfp	125	mA

# Electro-Optical Characteristics (Ta=25°C)

	Test Condition	Symbol	Value			
Parameter			Min	Тур	Max	Unit
Wavelength at peak emission	lf=20mA	λρ	400		410	nm
Spectral half bandwidth	lf=20mA	$\Delta \lambda$		18		nm
Forward voltage	lf=20mA	Vf	2.8		3.6	v
Luminous intensity	lf=20mA	lv	3.2	8.0		mcd
Viewing angle at 50% Iv	lf=20mA	201/2		120		Deg
Reverse current	Vr=5V	lr			10	μΑ

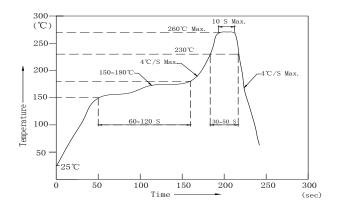
#### **Optical Characteristic Curves**



Part No.: S3020MPPT-001 Prepared by: Lily Rev.: A Checked by: Tom Date: 2018-08-07 Approved by: Wangxiaojun

### **Reflow Profile**

■ Reflow Temp/Time



#### Notes:

- 1. We recommend the reflow temperature 245  $^\circ C$  (±5  $^\circ C$ ).the maximum soldering temperature should be limited to 260  $^\circ C$ .
- 2. Don't cause stress to the epoxy resin while it is exposed to high temperature.
- 3. Number of reflow process shall be 2 times or less.

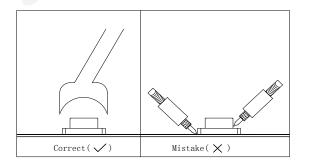
#### ■Soldering iron

Basic spec is ≤ 5sec when 320°C (±20°C). If temperature is higher, time should be shorter (+10°C → -1sec).

Power dissipation of iron should be smaller than 20W, and temperatures should be controllable .Surface temperature of the device should be under 350°C.

#### Rework

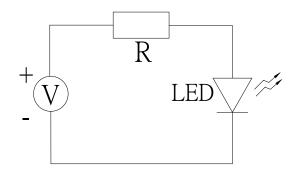
- 1. Customer must finish rework within 5 sec under 340°C.
- 2. The head of iron cannot touch copper foil
- 3. Twin-head type is preferred.



Avoid rubbing or scraping the resin by any object, during high temperature, for example reflow solder etc.

#### Test circuit and handling precautions

Test circuit



#### Handling precautions

#### 1. Over-current-proof

Customer must apply resistors for protection; otherwise slight voltage shift will cause big current change (Burn out will happen).

#### 2. Storage

## 2.1 It is recommended to store the products in the following conditions:

Humidity: 60% R.H. Max.

Temperature: 5°C~30°C

- 2.2 Shelf life in sealed bag: 12 month at  $<5^{\circ}C^{30}C$  and <30% R.H. after the package is opened, the products should be used within a week or they should be keeping to stored at  $\leq$  20 R.H. with zip-lock sealed.
- 3. Baking

It is recommended to baking before soldering. The Conditions is:  $60\pm5\,^\circ\!C/24hrs$ 

## Test Items and Results of Reliability

Test Item	Test Conditions	Standard Test Method	Note	Number of Test
Reflow Soldering	Ta=260±5 ℃,Time=10±2S	JB/T 10845-2008	3times	0/22
Salt Atmosphere	Ta=35±3℃,PH=6.5~7.2	GB/T 2423.17-2008	24hrs	0/22
Temperature Cycling	-40±5℃ 30±1min 个→(25℃/5±1min)↓ 100±5℃ 30±1min	GB/T 2423.22-2012	100cycles	0/22
Thermal Shock	Ta=-40±5℃~100±5℃, 15±1min dwell	GB/T 2423.22-2012	100cycles	0/22
High Humidity High Temp. Cycling	Ta=30±5℃~65±5℃, 90±5%RH,24hrs/1cycle	GB/T 2423.4-2008	10cycles	0/22
High Humidity High Temp. Storage Life	Ta=85±5℃,ψ(%)=85±5%RH	GB/T 2423.3-2006	1000hrs	0/22
High Temperature Storage Life	Ta=100±5℃,non-operating	GB/T 2423.2-2008	1000hrs	0/22
Low Temperature Storage Life	Ta=-40±5℃,non-operating	GB/T 2423.1-2008	1000hrs	0/22
Life Test	Ta=26±5℃,@20mA, ψ(%)=25%RH~55%RH		1000hrs	0/22
High Humidity High Temp. Operating Life	Ta=85±5℃,@20mA, ψ(%)=85%RH	GB/T 2423.3-2006	500hrs	0/22
Low Temperature Operating Life	Ta=-20±5℃,@20mA	GB/T 2423.1-2008	1000hrs	0/22

## Forward Voltage Rank Combination (IF=20mA)

Rank	Min.	Max.	Unit
н	2.8	2.9	
Ι	2.9	3.0	
J	3.0	3.1	
к	3.1	3.2	
L	3.2	3.3	V
М	3.3	3.4	
Ν	3.4	3.5	
0	3.5	3.6	

# Luminous Intensity Rank Combination (IF=20mA)

Rank	Min.	Max.	Unit
7	3.2	5.0	
8	5.0	8.0	
9	8.0	12.5	mcd
A	12.5	16	
В	16		

# Peak wavelength Rank Combination (IF=20mA)

Rank	Min.	Max.	Unit
Vd	400	402.5	
Ve	402.5	405	
Vf	405	407.5	nm
Vg	407.5	410	

# Group Name on Label (Example DATA: L 8 Ve 20)

DATA: L 8 Ve 20	Vf(V)	lv (mcd)	λp(nm)	Test Condition
L→8→Ve→20	3.2~3.3	5.0~8.0	402.5~405	IF=20mA

Notes:

1.The tolerance of luminous intensity (Iv )is  $\pm 15~\%$  .

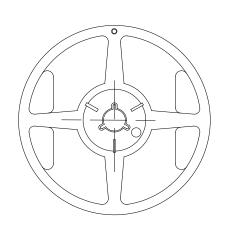
2. The tolerance of dominant wavelength is ±1nm.

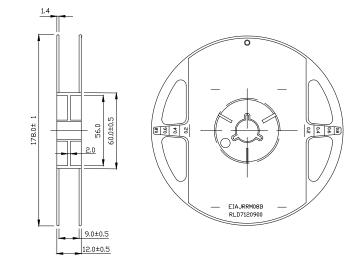
- 3. This specification is preliminary.
- 4. This specification is a standard specification of our factory, can make in accordance with customer's special requirement.

#### 3020 Series SMD Chip LED Lamps Packaging Specifications

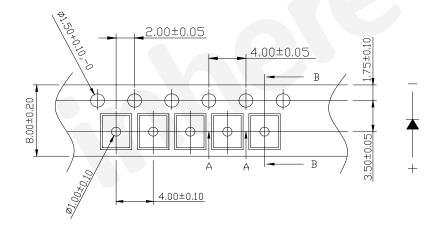
• Feeding Direction

• Dimensions of Reel (Unit: mm)





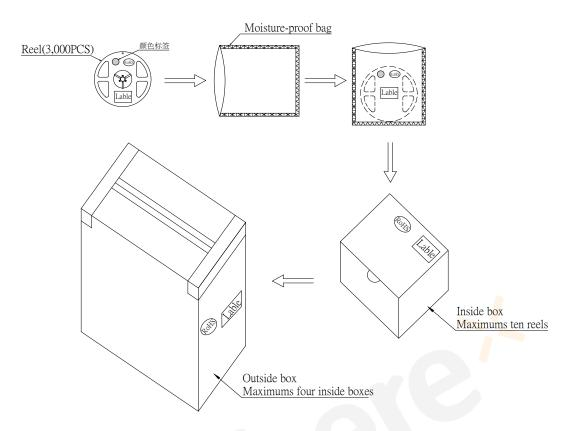
• Dimensions of Tape (Unit: mm)



Notes:

- 1. Empty component pockets are sealed with top cover tape;
- 2. The maximum number of missing lamps is two;
- 3. The cathode is oriented towards the tape sprocket hole in accordance with ANSI/EIA RS-481 specifications.
- 4. 3,000pcs/Reel.

3020 Series SMD Chip LED Lamps Packaging Specifications



Notes:

Reeled products (numbers of products are 3,000pcs) packed in a seal off moisture-proof bag along with a desiccant one by one, ten moisture-proof bag of maximums (total maximum number of products are 30,000pcs) packed in an inside box (about size: 240x 230x 130mm) and four inside boxes of maximums are put in the outside box (about size: 545mm x 260mm x 250mm) Together with buffer material, and it is packed. (Part No., Lot No., quantity should appear on the label on the moisture-proof bag, part No. and quantity should appear on the label on the cardboard box.) The number of the loading steps of outside box (cardboard box) has it to three steps.