# **Specifications for Approval**

Customer Part No.:

Inhere Part No.: S1916CHMGBT-001

Part Name: 1916 绿蓝双色 LED

Spec Issue Date: 2018-07-14

Revision No.: A

To Customer:		
We submit herewit	h the following information for y	our approval:
Sample	□OQC Inspection Record	LED Dimension
Electrical Char	acteristics Curve	ernal Circuit Diagram
Soldering reco	mmendation	
Prepared by: Lily	Checked by: Tom	Approved by: Wangxiaojun
Date: 2018-07-14	Date: 2018-07-14	4 Date: 2018-07-14
Customer Opinio	n	

\_\_\_\_\_

- Approve and no objection
- Reject with the following reason:



东莞市银河光电有限公司 DongGuan Inhere Opto CO.,LTD. 地址:东莞市莞城科技园D幢 ADD:Guancheng Science & Technology Park, DongGuan TEL: 0769-23320868 FAX: 0769-23320878 E-mail: bill@inhereopto.com Http://www.inhereopto.com

# Features

 $\rm 1.9mm~x$  1.6mm SMT LED, 0.8mm thickness

Low power consumption

Wide view angle

Package: 3000pcs/reel

**RoHS** Compliant

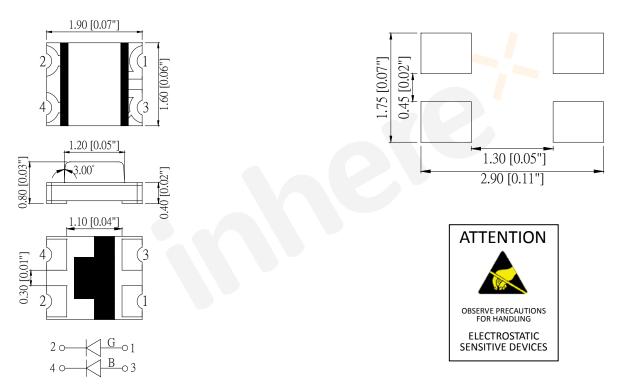
# Applications

Ideal for back light and indicator

Various colors and lens types available

# Package outlines

# **Recommend Pad Layout**



Part No.	Emitted color	Dice	Lens color
	Green	InGaN/GaN	
S1916CHMGBT-001	Blue	InGaN/GaN	Water transparent

Notes:

- 1. All dimensions are in millimeters (inches);
- 2. Tolerances are  $\pm 0.1 \text{mm}$  (0.004inch) unless otherwise noted.

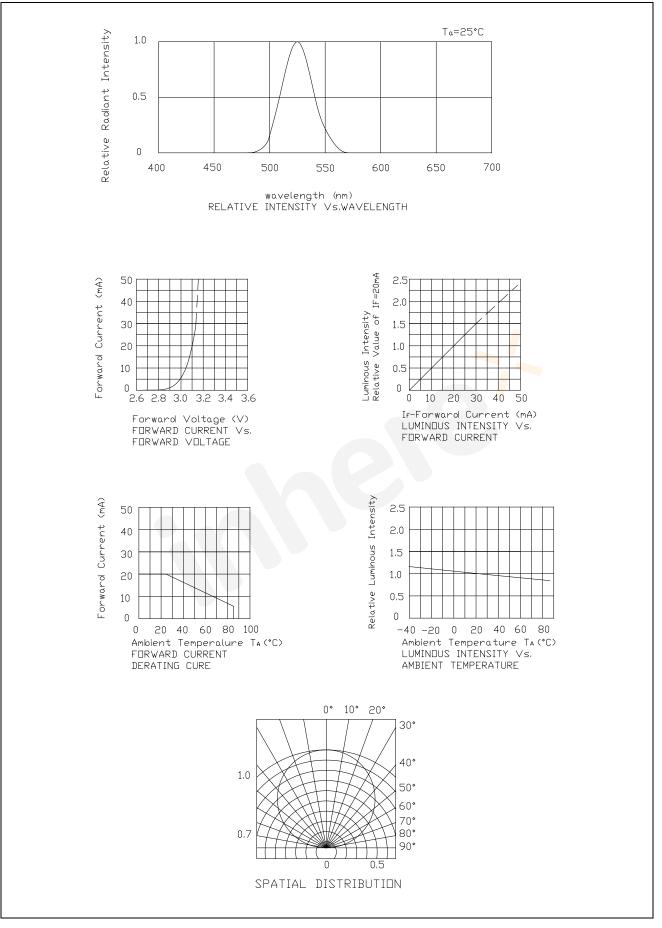
# Absolute Maximum Ratings (Ta=25℃)

Demonster	Sumhal	Value		
Parameter	Symbol	G	В	Unit
Power dissipation	Pd	111	111	mW
Forward current	lf	:	30	mA
Reverse voltage	Vr		5	V
Operating temperature	Тор	-40	~+85	°C
Storage temperature	Tstg	-40 ~+85		°C
Peak pulsing current (1/10 duty f=1kHz)	lfp	1	25	mA

# Electro-Optical Characteristics (Ta=25°C)

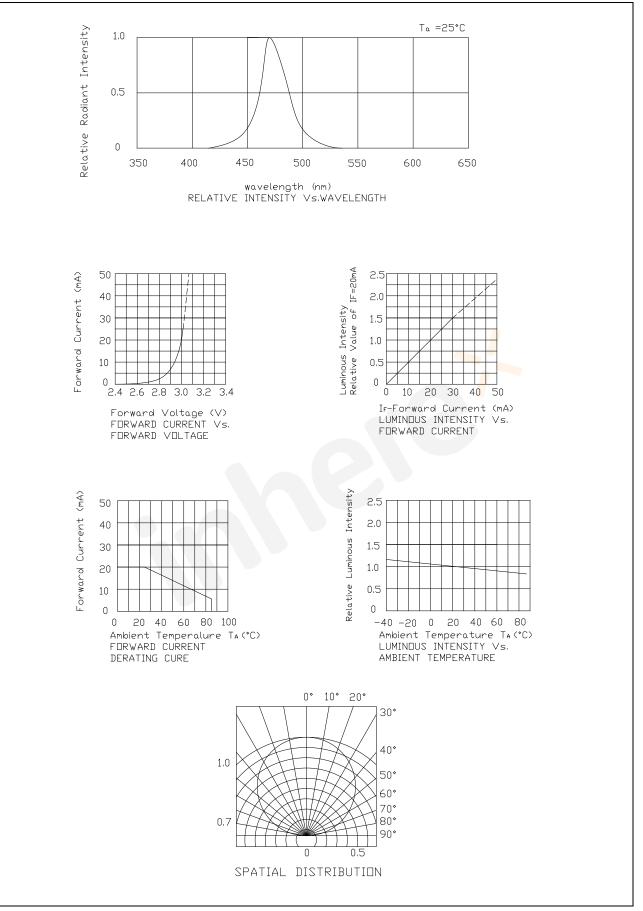
Parameter	Test	Gumbal		Value			Unit	
Parameter	Condition	Symb	Symbol		Тур	Max	Onit	
Wavelength at peak emission	lf=20mA	λр	G		520		nm	
	В	В		465				
Spectral half bandwidth	lf=20mA	$\bigtriangleup \lambda$	G		35		nm	
		В		25				
Dominant wavelength	lf=20mA	lf=20mA λ α	λd	G	520		530	nm
			11 2011/1		ŭ	В	465	
Forward voltage	lf=20mA	Vf	G	2.8		3.7	v	
	11-2011/4	VI	В	2.8		3.7	v	
Luminous intensity	lf=20mA	lv	G	320	500		mcd	
	11 2011/1		В	100	160		incu	
Viewing angle at 50% Iv	lf=10mA	<b>2</b> θ <b>1</b> ,	/2		120			
Reverse current	Vr=5V	Ir				10		

#### **Optical Characteristic Curves (Green)**



Rev.: A Checked by: Tom Date: 2018-07-14 Approved by: Wangxiaojun

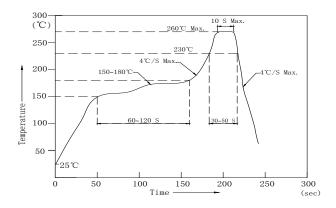
#### **Optical Characteristic Curves (Blue)**



Part No.: S1916CHMGBT-001 Prepared by: Lily Rev.: A Checked by: Tom Date: 2018-07-14 Approved by: Wangxiaojun

# **Reflow Profile**

■ Reflow Temp/Time



# Notes:

- 1. We recommend the reflow temperature 245  $^\circ C$  (±5  $^\circ C$ ).the maximum soldering temperature should be limited to 260  $^\circ C$ .
- 2. Don't cause stress to the epoxy resin while it is exposed to high temperature.
- 3. Number of reflow process shall be 2 times or less.

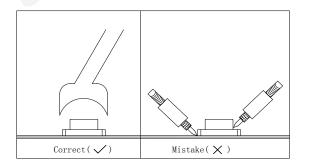
# ■Soldering iron

Basic spec is ≤ 5sec when  $320^{\circ}$ C (± $20^{\circ}$ C). If temperature is higher, time should be shorter (+ $10^{\circ}$ C → -1sec).

Power dissipation of iron should be smaller than 20W, and temperatures should be controllable .Surface temperature of the device should be under 350°C.

#### Rework

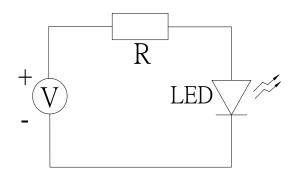
- 1. Customer must finish rework within 5 sec under 340°C.
- 2. The head of iron cannot touch copper foil
- 3. Twin-head type is preferred.



Avoid rubbing or scraping the resin by any object, during high temperature, for example reflow solder etc.

# Test circuit and handling precautions

Test circuit



# Handling precautions

# 1. Over-current-proof

Customer must apply resistors for protection; otherwise slight voltage shift will cause big current change (Burn out will happen).

#### 2. Storage

# 2.1 It is recommended to store the products in the following conditions:

Humidity: 60% R.H. Max.

Temperature: 5°C~30°C

- 2.2 Shelf life in sealed bag: 12 month at  $<5^{\circ}C^{\sim}30^{\circ}C$  and <30% R.H. after the package is opened, the products should be used within a week or they should be keeping to stored at  $\leq$  20 R.H. with zip-lock sealed.
- 3. Baking

It is recommended to baking before soldering when the pack is unsealed after 72hrs. The Conditions are as followings:

- 3.1 60±3°C x (12~24hrs) and <5%RH, taped reel type
- 3.2 100±3°C x (45min~1hr), bulk type
- 3.3 130±3°C x (15~30min), bulk type

# Test Items and Results of Reliability

Test Item	Test Conditions	Standard Test Method	Note	Number of Test
Reflow Soldering	Ta=260±5℃,Time=10±2S	JB/T 10845-2008	3times	0/22
Salt Atmosphere	Ta=35±3℃,PH=6.5~7.2	GB/T 2423.17-2008	24hrs	0/22
Temperature Cycling	-40±5℃ 30±1min 个→(25℃/5±1min)↓ 100±5℃ 30±1min	GB/T 2423.22-2012	100cycles	0/22
Thermal Shock	Ta=-40±5℃ $\sim$ 100±5℃, 15±1min dwell	GB/T 2423.22-2012	100cycles	0/22
High Humidity High Temp. Cycling	Ta=30 $\pm$ 5°C $\sim$ 65 $\pm$ 5°C, 90 $\pm$ 5%RH,24hrs/1cycle	GB/T 2423.4-2008	10cycles	0/22
High Humidity High Temp. Storage Life	Ta=85±5℃,ψ(%)=85±5%RH	GB/T 2423.3-2006	1000hrs	0/22
High Temperature Storage Life	Ta=100±5℃,non-operating	GB/T 2423.2-2008	1000hrs	0/22
Low Temperature Storage Life	Ta=-40±5℃,non-operating	GB/T 2423.1-2008	1000hrs	0/22
Life Test	Ta=26±5℃,@20mA, ψ(%)=25%RH~55%RH		1000hrs	0/22
High Humidity High Temp. Operating Life	Ta=85±5℃,@20mA, ψ(%)=85%RH	GB/T 2423.3-2006	500hrs	0/22
Low Temperature Operating Life	Ta=-20±5℃,@20mA	GB/T 2423.1-2008	1000hrs	0/22

# Forward Voltage Rank Combination (IF=20mA)

	Rank	Min.	Max.	Unit
	f	2.8	3.1	
Green	g	3.1	3.4	
	h	3.4	3.7	V
	f	2.8	3.1	V
Blue	g	3.1	3.4	
	h	3.4	3.7	

# Luminous Intensity Rank Combination (IF=20mA)

	Rank	Min.	Max.	Unit
	0	320	400	
	Р	400	500	
Green	Q	500	630	
	R	630	800	
	S	800		mand
Blue	J	100	125	mcd
	К	125	160	
	L	160	200	
	М	200	250	
	N	250	-	

# Dominant wavelength Rank Combination (IF=20mA)

	Rank	Min.	Max.	Unit
	U	520	522.5	
Croon	V	522.5	525	
Green	W	525	527.5	
	X	527.5	530	22
	G	465	467.5	nm
Blue	Н	467.5	470	
Blue	Ι	470	472.5	
	J	472.5	475	

# Group Name on Label (Example DATA: gQV gKH 20)

DATA: g	QV gKH 20	Vf(V)	lv (mcd)	λd (nm)	Test Condition
Green	g→Q→V→20	3.1~3.4	500~630	522.5~525	IF=20mA
Blue	g→К→Н→20	3.1~3.4	125~160	467.5~470	IF=20IIIA

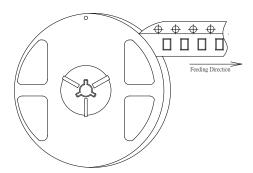
# Notes:

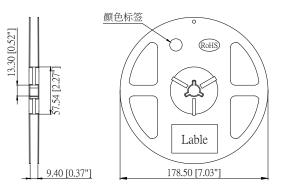
- 1.The tolerance of luminous intensity (Iv )is  $\pm 15$  %.
- 2. The tolerance of dominant wavelength is  $\pm 1$  nm.
- 3. This specification is preliminary.
- 4. This specification is a standard specification of our factory, can make in accordance with customer's special requirement.

# 1916 Series SMD Chip LED Lamps Packaging Specifications

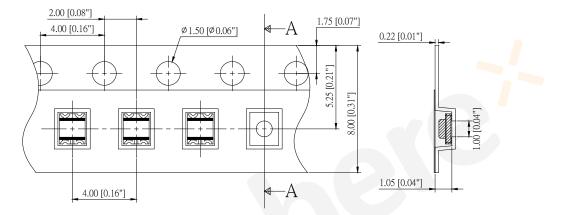
• Feeding Direction

• Dimensions of Reel (Unit: mm)

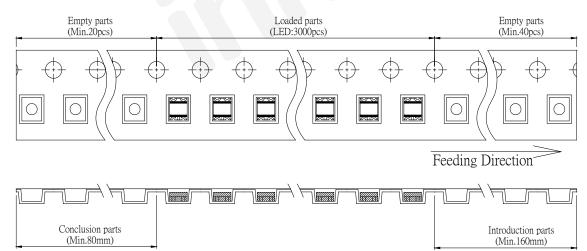




• Dimensions of Tape (Unit: mm)



# Arrangement of Tape

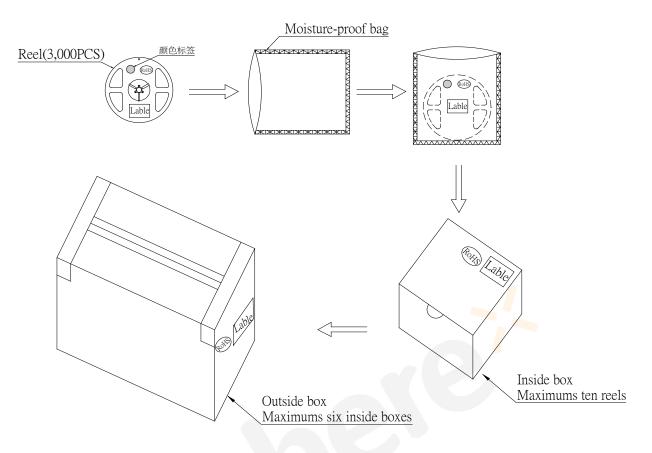


# Notes:

- 1. Empty component pockets are sealed with top cover tape;
- 2. The maximum number of missing lamps is two;
- 3. The cathode is oriented towards the tape sprocket hole in accordance with ANSI/EIA RS-481 specifications.
- 4. 3,000pcs/Reel.

#### 1916 Series SMD Chip LED Lamps Packaging Specifications

# • Packaging specifications



#### Notes:

Reeled products (numbers of products are 3,000pcs) packed in a seal off moisture-proof bag along with a desiccant one by one, ten moisture-proof bag of maximums (total maximum number of products are 30,000pcs) packed in an inside box (about size: 240x 230x 130mm) and four inside boxes of maximums are put in the outside box (about size: 545mm x 260mm x 250mm) Together with buffer material, and it is packed. (Part No., Lot No., quantity should appear on the label on the moisture-proof bag, part No. And quantity should appear on the label on the cardboard box.) The number of the loading steps of outside box (cardboard box) has it to three steps.