# **Specifications for Approval**

	Customer Part N	No.:	
	Inhere Part No.:	S3216DHAMT-002	
	Part Name: 321	6 橙光 LED	
	Spec Issue Date	: 2018-07-15	
	Revision No.: A		
■ Sample ■ Electrica ■ Solderin	erewith the followin □OQC In al Characteristics Cur ng recommendation	rve ■Internal Circuit	LED Dimension Diagram
Prepared by Date: 2018-		Checked by: Tom Date: 2018-07-15	Approved by: Wangxiaojun Date: 2018-07-15
=======================================			=======================================
Customer C	-		
	and no objection th the following reas	son:	



东莞市银河光电有限公司 DongGuan Inhere Opto CO.,LTD. 地址:东莞市莞城科技园 D 幢 ADD:Guancheng Science & Technolog

ADD:Guancheng Science & Technology Park, DongGuan TEL: 0769-23320868 FAX: 0769-23320878

E-mail: bill@inhereopto.com

Http://www.inhereopto.com

#### **Features**

3.2mm x 1.6mm SMD LED, 1.1mm thickness

Low power consumption

Wide view angle

Package: 3000pcs/reel

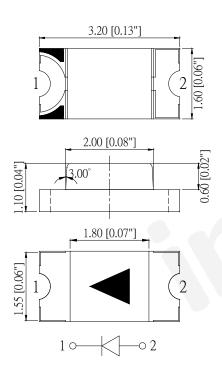
**RoHS Compliant** 

# **Applications**

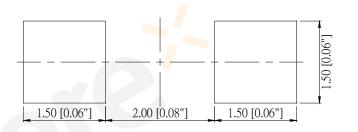
Ideal for back light and indicator

Various colors and lens types available

# **Package outlines**



# **Recommend Pad Layout**





Part No.	Emitted color	Dice Material	Lens color
S3216DHAMT-002	Orange	AlGaInP	Water transparent

Notes:

All dimensions are in millimeters (inches);

Tolerances are  $\pm 0.1$ mm (0.004inch) unless otherwise noted.

Part No.: S3216DHAMT-002 Prepared by: Lily Rev.: A Checked by: Tom

# Absolute Maximum Ratings (Ta=25°C)

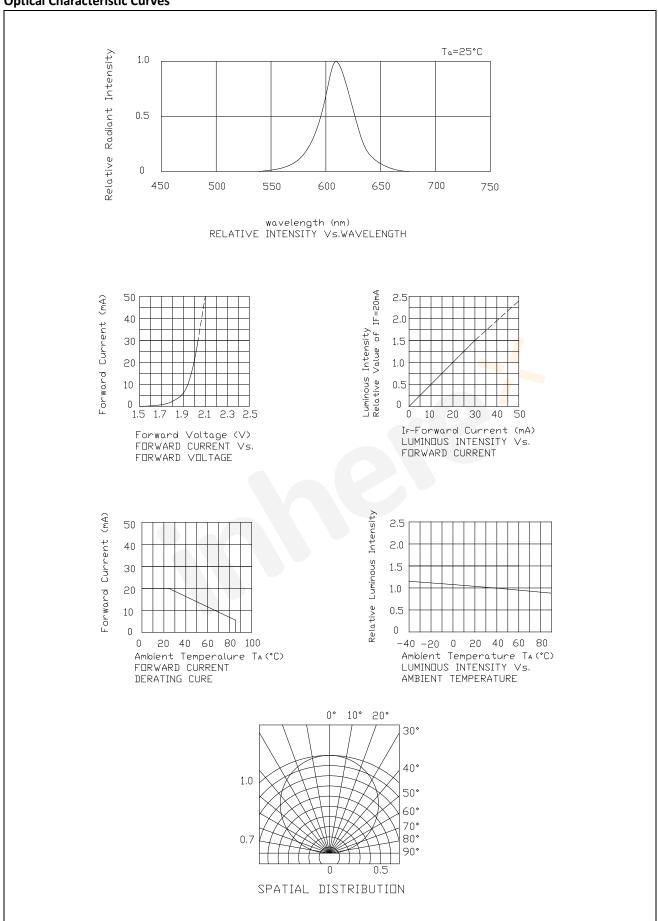
Parameter	Symbol	Value	Unit
Forward current	If	30	mA
Reverse voltage	Vr	5	V
Power dissipation	Pd	72	mW
Operating temperature	Тор	-40 ~+80	°C
Storage temperature	Tstg	-40 ~+85	°C
Peak pulsing current (1/8 duty f=1kHz)	Ifp	125	mA

# Electro-Optical Characteristics (Ta=25°C)

	Test Condition	Symbol	Value			
Parameter			Min	Тур	Max	Unit
Wavelength at peak emission	If=20mA	λр		609		nm
Spectral half bandwidth	If=20mA	Δλ		18		nm
Dominant wavelength	If=20mA	λd	600		610	nm
Forward voltage	If=20mA	Vf	1.8		2.4	V
Luminous intensity	If=20mA	lv	100	160		mcd
Viewing angle at 50% lv	If=10mA	2 θ 1/2		120		Deg
Reverse current	Vr=5V	lr			10	μΑ

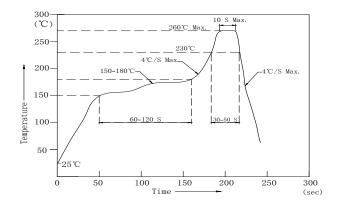
Part No.: S3216DHAMT-002 Prepared by: Lily Rev.: A Checked by: Tom

#### **Optical Characteristic Curves**



#### **Reflow Profile**

# ■ Reflow Temp/Time



#### Notes:

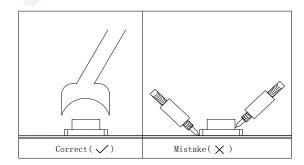
- 1. We recommend the reflow temperature 245  $^{\circ}$ C (±5  $^{\circ}$ C).the maximum soldering temperature should be limited to 260  $^{\circ}$ C.
- 2. Don't cause stress to the epoxy resin while it is exposed to high temperature.
- 3. Number of reflow process shall be 2 times or less.

## ■Soldering iron

Basic spec is  $\leq$  5sec when 320°C (±20°C). If temperature is higher, time should be shorter (+10°C $\rightarrow$  -1sec). Power dissipation of iron should be smaller than 20W, and temperatures should be controllable .Surface temperature of the device should be under 350°C.

#### **■**Rework

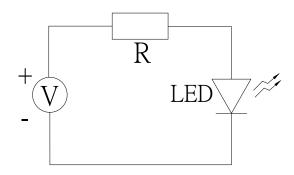
- 1. Customer must finish rework within 5 sec under 340°C.
- 2. The head of iron cannot touch copper foil
- 3. Twin-head type is preferred.



■ Avoid rubbing or scraping the resin by any object, during high temperature, for example reflow solder etc.

# Test circuit and handling precautions

#### ■ Test circuit



# ■ Handling precautions

# 1. Over-current-proof

Customer must apply resistors for protection; otherwise slight voltage shift will cause big current change (Burn out will happen).

#### 2. Storage

2.1 It is recommended to store the products in the following conditions:

Humidity: 60% R.H. Max.

Temperature: 5°C~30°C

2.2 Shelf life in sealed bag: 12 month at  $<5^{\circ}\text{C}^{\sim}30^{\circ}\text{C}$  and <30% R.H. after the package is opened, the products should be used within a week or they should be keeping to stored at  $\leq$  20 R.H. with zip-lock sealed.

#### 3. Baking

It is recommended to baking before soldering when the pack is unsealed after 72hrs. The Conditions are as followings:

 $3.1 60\pm3$ °C x ( $12\sim24$ hrs) and <5%RH, taped reel type

3.2 100±3°C x (45min~1hr), bulk type

3.3 130±3°C x (15~30min), bulk type

# **Test Items and Results of Reliability**

Test Item	Test Conditions	Standard Test Method	Note	Number of Test
Reflow Soldering	Ta=260±5 <sup>°</sup> C ,Time=10±2S	JB/T 10845-2008	3times	0/22
Salt Atmosphere	Ta=35±3℃,PH=6.5~7.2	GB/T 2423.17-2008	24hrs	0/22
Temperature Cycling	-40±5°C 30±1min ↑→(25°C/5±1min)↓ 100±5°C 30±1min	GB/T 2423.22-2012	100cycles	0/22
Thermal Shock	Ta=- $40\pm5$ $^{\circ}$ C $\sim$ $100\pm5$ $^{\circ}$ C, $15\pm1$ min dwell	GB/T 2423.22-2012	100cycles	0/22
High Humidity High Temp. Cycling	Ta=30 $\pm$ 5 $^{\circ}$ C $\sim$ 65 $\pm$ 5 $^{\circ}$ C, 90 $\pm$ 5%RH,24hrs/1cycle	GB/T 2423.4-2008	10cycles	0/22
High Humidity High Temp. Storage Life	Ta=85±5℃,ψ(%)=85±5%RH	GB/T 2423.3-2006	1000hrs	0/22
High Temperature Storage Life	Ta=100±5℃,non-operating	GB/T 2423.2-2008	1000hrs	0/22
Low Temperature Storage Life	Ta=-40±5°C,non-operating	GB/T 2423.1-2008	1000hrs	0/22
Life Test	Ta=26±5˚C ,@20mA, ψ(%)=25%RH~55%RH		1000hrs	0/22
High Humidity High Temp. Operating Life	Ta=85±5℃,@20mA, ψ(%)=85%RH	GB/T 2423.3-2006	500hrs	0/22
Low Temperature Operating Life	Ta=-20±5℃,@20mA	GB/T 2423.1-2008	1000hrs	0/22

Part No.: S3216DHAMT-002 Prepared by: Lily

Rev.: A Checked by: Tom

# Forward Voltage Rank Combination (IF=20mA)

Rank	Min.	Max.	Unit
7	1.8	1.9	
8	1.9	2.0	
9	2.0	2.1	
А	2.1	2.2	V
В	2.2	2.3	
С	2.3	2.4	

# **Luminous Intensity Rank Combination (IF=20mA)**

	Т		
Rank	Min.	Max.	Unit
J	100	125	
К	125	160	
L	160	200	mcd
М	200	250	
N	250		

# Dominant wavelength Rank Combination (IF=20mA)

community wavelength name communition (ii Lonny)				
Rank	Min.	Max.	Unit	
Oa	600	602		
Ob	602	604		
Oc	604	606	nm	
Od	606	608		
Oe	608	610		

# Group Name on Label (Example DATA: 9 K Oc 20)

DATA: 9 K Oc 20	Vf(V)	lv (mcd)	λd (nm)	Test Condition	
9 <b>→</b> K <b>→</b> Oc <b>→</b> 20	2.0~2.1	125~160	604~606	IF=20mA	

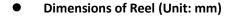
#### Notes:

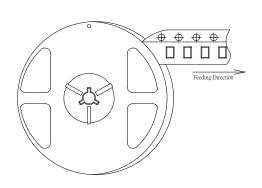
- 1. The tolerance of luminous intensity (Iv )is  $\pm 15\,\%$  .
- 2. The tolerance of dominant wavelength is  $\pm 1$ nm.
- 3. This specification is preliminary.
- 4. This specification is a standard specification of our factory, can make in accordance with customer's special requirement.

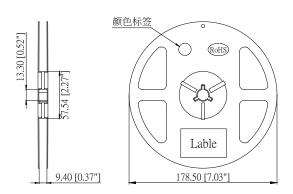
Part No.: S3216DHAMT-002 Prepared by: Lily Rev.: A Checked by: Tom

#### 3216 Series SMD Chip LED Lamps Packaging Specifications

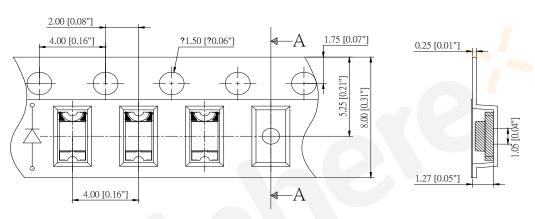
# • Feeding Direction



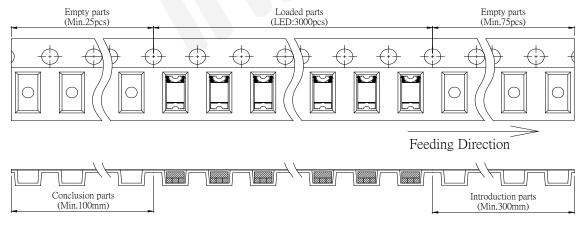




# Dimensions of Tape (Unit: mm)



#### Arrangement of Tape



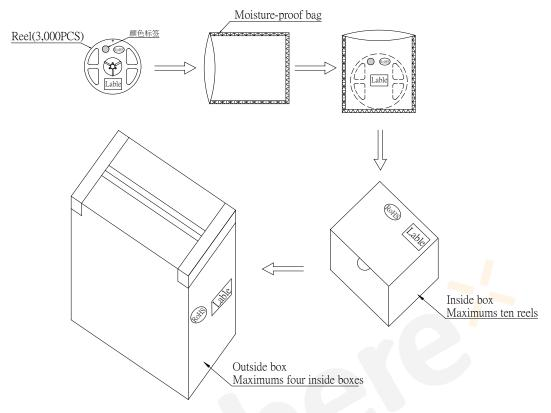
## Notes:

- 1. Empty component pockets are sealed with top cover tape;
- 2. The maximum number of missing lamps is two;
- 3. The cathode is oriented towards the tape sprocket hole in accordance with ANSI/EIA RS-481 specifications.
- 4. 3,000pcs/Reel.

Part No.: S3216DHAMT-002 Prepared by: Lily Rev.: A Checked by: Tom

#### 3216 Series SMD Chip LED Lamps Packaging Specifications

# Packaging specifications



Notes:

Reeled products (numbers of products are 3,000pcs) packed in a seal off moisture-proof bag along with a desiccant one by one, ten moisture-proof bag of maximums (total maximum number of products are 30,000pcs) packed in an inside box (about size: 240x 230x 130mm) and four inside boxes of maximums are put in the outside box (about size: 545mm x 260mm x 250mm) Together with buffer material, and it is packed. (Part No., Lot No., quantity should appear on the label on the moisture-proof bag, part No. And quantity should appear on the label on the cardboard box.) The number of the loading steps of outside box (cardboard box) has it to three steps.

Part No.: S3216DHAMT-002

Prepared by: Lily

Rev.: A Checked by: Tom